

National Park Service

U. S. Department of the Interior

Highly Pathogenic Avian Influenza in Wildlife Preparedness and Communication Plan

April 28, 2006



Prepared by:

The National Park Service Biological Resource Management Division Wildlife Health Program In cooperation with:

The National Park Service Public Health Program Risk Management Program Law Enforcement and Emergency Services Human Resources

Table of Contents

EXECUTIVE SUMMARY	Page 3
 INTRODUCTION Background Purpose of Plan How to Use This Plan HPAI Decision Tree 	Page 4
 RECOMMENDED ACTIONS Actions to take now when North America is disease-free Step 1: Designate regional and park avian influenza coordinators. Step 2: Establish contact with cooperating agencies. Step 3: Provide basic information to employees and have public information available. Step 4: Evaluate the potential for the disease to affect park resources and visitors. 	
 Additional actions to take when HPAI occurs in North America or when migratory via flyways from affected areas Step 5: Assess the local circumstances in coordination with cooperating a Step 6: Working with cooperating agencies, provide information to employ and the public. Step 7: Implement preventative management actions to reduce the risk of Step 8: Surveillance and detection action implementation 	igencies. /ees
WHEN TO MOVE TO THE RESPONSE PLANAction Flowchart	Page 17
APPENDICES Appendix 1 State, Territorial, and Provincial Fish and Wildlife Agencies Appendix 2 Contact Information for State Veterinarians Appendix 3 Contact Information for Area Veterinarians-in-Charge Appendix 4 Contact list for State Public Health Departments Appendix 5 Sample HPAI Contact Summary Form Appendix 6 HPAI Information for Park Employees and Visitors Appendix 7 Protecting Employees and Visitors Against Exposure to H5N1 Appendix 8 Advice for International Travelers Appendix 9 HPAI Situation Analysis Appendix 10 Surveillance for Highly Pathogenic Avian Influenza H5N1	Page 20 Page 26 Page 31 Page 35 Page 37 Page 38 Page 39 Page 46 Page 48 Page 50
GLOSSARY	Page 52
CONTRIBUTORS	Page 55

Executive Summary

What is the danger of highly pathogenic avian influenza?

The Asian H5N1 strain of highly pathogenic avian influenza (HPAI), or bird flu, is primarily a disease of domestic poultry that is not native to, or currently present in, North America. However, outbreaks of HPAI in other parts of the world and the likelihood of continued spread, has heightened concern in the United States.

Should HPAI be introduced to the U.S., potential exists to impact NPS in three primary ways. The first and most likely impact will be to wildlife, primarily migratory birds. Management of domestic fowl maintained for cultural scenes would also be impacted. Further, humans can be exposed to and contract this illness by contact with birds, placing some NPS employees and possibly visitors at risk. In addition, if the virus adapts so that sustained human to human transmission occurs, it is possible that NPS would be faced with participation, along with local, state and federal health officials, in controlling the spread of this agent among people.

What is in this Preparedness and Communication Plan?

Preparedness provides the best opportunity to prevent the potential rapid spread of the disease. This Preparedness and Communication Plan recommends actions to be taken at the regional and park level. The Plan addresses two different circumstances. First, if the disease remains outside North America, the primary goal is to improve awareness and prepare each park without great cost. Second, when HPAI is confirmed in North America (but not near your national park) or when migratory birds arrive from HPAI-affected areas, the goals are to provide information, increase coordination between agencies, and provide for appropriate action without overreaction.

What to do while North America remains HPAI-free.

An HPAI coordinator should be designated for each park and region. This person must understand the background information and current situation of this disease and how it could affect resources particular to their area.

Communication with other agencies and entities is key. The HPAI coordinators should develop a park-specific list of appropriate state and local contacts. Background information including, the nature of the disease, what we know, what we don't know, actions we are taking, and actions employees can take, should be provided to all employees, especially those who may be responding to morbidity and mortality events in wild birds. This plan will help each HPAI coordinator assess the potential of the disease to affect resources and human activities in their park unit and assist park managers in decision making related to this issue.

What to do when HPAI occurs in North America or flyways from affected areas.

The HPAI coordinator and park management should re-evaluate the factors that determine the park's susceptibility considering the circumstances specific to the location and situation. If HPAI is diagnosed in North America, information should be provided to employees and the public on HPAI and how it is being monitored at the regional and park level.

An action flowchart is provided to determine when it is appropriate to institute the NPS Response Plan that outlines actions to be taken if an HPAI outbreak occurs in or near an NPS unit.

Introduction

BACKGROUND

Historical and Scientific Information

The Asian H5N1 strain of highly pathogenic avian influenza (HPAI), or bird flu, is primarily a disease of domestic poultry that is not native to, or currently present in, North America. However, outbreaks of HPAI in Asia, the Middle East, Europe, and Africa, and the likelihood of continued spread to other parts of the world, have heightened concern in the United States. The Federal government response to HPAI is tiered from the Homeland Security Council's National Strategy for Pandemic Influenza (http://www.pandemicflu.gov/plan/). NPS response is further tiered from the Department of the Interior Pandemic Influenza Preparedness and Response Plan.

Outbreaks of highly pathogenic avian influenza subtype H5N1 have been occurring in poultry in Southeast Asia since 2003. Wild birds, particularly waterfowl and shorebirds, commonly carry low pathogenicity avian influenza viruses without harm. However, the Asian H5N1 HPAI virus has mutated and adapted to cause illness and death in domestic and wild birds, and has also affected a limited number of mammals, including humans. Worldwide, mortality from the virus has been detected in more than forty species of free-ranging birds including swans, ducks, geese, gulls, birds of prey, and some peridomestic species such as sparrows and corvids (view full list at http://www.nwhc.usgs.gov/disease_information/avian_influenza/ affected_species_chart.jsp). Over 200 million domestic birds in the affected countries have died or been culled in attempts to control the disease. In humans, the death rate from reported HPAI cases to date has been about 50%; however, case mortality in a pandemic has been projected in the U.S. National Strategy for Pandemic Influenza (2005) to be <2%.

The virus is spread among birds in fecal droppings, saliva, and nasal discharges. The virus is quite easily inactivated by disinfectants but can survive for long periods (a month or more) in cold water. HPAI has been detected in some apparently healthy wild birds. The role of migratory birds in spread of the disease is likely, although human assisted movement of poultry or poultry products are also important transmission pathways. The impact of HPAI on wild bird populations is unknown. More clear is that HPAI poses a significant economic threat to domestic poultry and fowl operations and to human health.

If HPAI were identified in poultry or other domestic fowl in the United States, regulatory agencies (e.g., USDA APHIS) would respond with immediate culling of domestic birds within a predetermined radius of the case (the "infected zone"). Stepped-up surveillance, movement restrictions, and perhaps a zonal ring of vaccination of domestic birds, in facilities surrounding the outbreak would supplement disease control efforts. Although culling domestic birds to contain the spread of HPAI is considered an acceptable agriculture practice, culling of migratory birds is likely ineffective in disease control and would have unknown and potentially significant ecological consequences. Further, culling migratory birds is not recommended as an HPAI management action by the Food and Agriculture

Organization of the United Nations (FAO) or World Health Organization (WHO), the two leading international health authorities.

Most human cases have occurred from contact with infected poultry or contaminated surfaces. To date, spread of H5N1 virus from person to person has been rare and spread has not continued beyond one person. However, because all influenza viruses are not genetically stable and have a tendency to change, scientists are concerned that the Asian H5N1 virus could one day be spread easily from one person to another. If the virus were able to infect people and spread easily from person to person, an influenza pandemic could begin.

Therefore, should HPAI be introduced to the U.S., potential exists to impact NPS in three primary ways. The first and most likely impact will be to wildlife, particularly migratory birds. Management of domestic fowl maintained for cultural scenes would also be impacted. Further, humans can be exposed to and contract this illness by contact with birds, placing some NPS employees and possibly visitors at risk. Additionally, if the virus adapts to achieve sustained human to human transmission, it is possible that NPS would be faced with participation, along with local, state and federal health officials, in controlling the spread of this agent among people.

National Park Service Management Considerations

Park managers have an opportunity to consider potential disease response actions before HPAI occurs in North American wildlife. This plan considers the following:

- Potential impairment of park resources, including actions recommended for disease control.
- Viable populations of wildlife and plants in parks, in accordance with each park's purpose and significance.
- Visitor experiences in parks, in accordance with each park's purpose and significance.
- Maintenance of visitor and employee health and safety.
- Economic loss to communities and the private sector from either animal destruction or travel restrictions.

PURPOSE OF THIS PLAN

The primary purpose of this plan is to identify HPAI preparedness and communication measures and to provide guidance and recommendations for their implementation. Most of the prevention responsibilities of the Federal government rest with United States Department of Agriculture, Animal and Plant Health Inspection Service (USDA APHIS) and Department of Health and Human Services (HHS). However, the National Park Service (NPS) can take some preventative measures and can prepare to respond and communicate with other agencies, our partners, employees, visitors, stakeholders, and gateway communities.

Relationship with Policy and Compliance

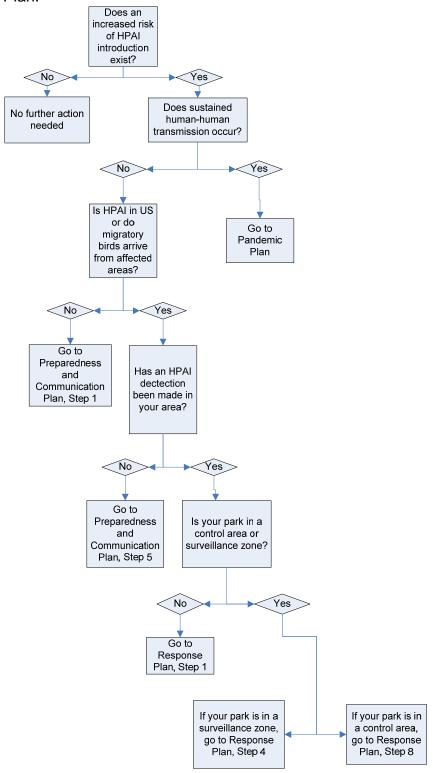
This plan is not intended to establish or modify NPS or individual park policy. This plan should be considered "highly recommended advice" to parks and regions. The applicability of legal constraints and obligations, policy requirements, applicable definitions (such as impairment) and strategic management goals must be considered when planning actions.

HOW TO USE THIS PLAN

To assist NPS parks and regions address highly pathogenic avian influenza, two sets of plans have been developed. The NPS Wildlife Plan includes a Preparedness and Communication section and Response section. The NPS Pandemic Influenza Plan, which addresses the situation when sustained human to human transmission occurs, follows the Wildlife Plan. The decision tree below can be used to determine the appropriate level of action based on the current situation. Note that as long as an increased risk from HPAI occurs in the United States, action should be taken starting with Step 1 of the Wildlife Plan Preparedness and Communication section and continuing through the appropriate portion of the "plan" and "step" identified in the decision tree.

Information on the geographic distribution, species affected, impacts, and appropriate response to HPAI is dynamic and continues to change and expand. Updated information to support these plans will be posted on the NPS website at http://www.nps.gov/public_health/zed/ai/ai.htm.

Highly Pathogenic Avian Influenza Decision Tree. This decision tree indicates the Plan and Step at which each situation is addressed. Note that steps are progressive in the Wildlife Plan Preparedness and Communication section and, regardless of current situation, if risk exists action should begin at Step 1 of the Preparedness and Communication section of the Wildlife Plan.



Recommended Actions

Actions to take now when North America is free of HPAI

STEP 1: Designate regional and park avian influenza coordinators.

Because of the potential rapid spread of HPAI, each park should have a coordinator who knows about the disease and how it could affect resources and visitors in the park. The HPAI coordinator should ensure that park management and the public information officer are aware of significant changes to the HPAI situation. A single HPAI coordinator could serve several NPS units.

The regions should designate a regional HPAI coordinator. The regional HPAI coordinator should have a list of all park HPAI coordinators as well as public health and APHIS contacts for the region. The regional HPAI coordinator should ensure that information provided by the Washington, D.C. office is distributed to parks.

STEP 2: Establish contact with cooperating agencies.

Initial contacts should be made immediately in order to establish lines of communication and coordination. Follow-up communication should be made periodically, particularly if there is a change in the current HPAI-free status of North America. Examples of topics for discussion are included in Table 1. Contacts for state wildlife agencies (Appendix 1), State Veterinarians (Appendix 2), Area Veterinarians In Charge (AVIC) (Appendix 3), and public health departments (Appendix 4) are included. An HPAI Contact List Summary Form is included in Appendix 5.

Table 1. Coordination and communication with other agencies and entities

Agency	Discussion topics
	Share information and concerns.
Other NPS units	Share expertise (e.g., the park HPAI coordinator).
	Coordinate communication with states and other agencies.
	Discuss available baseline information (e.g., migration
State division of wildlife	patterns, congregation areas of high priority species, or
	known interactions between wild and domestic birds).
And	Share avian surveillance plans and results.
	 Identify major issues and concerns.
U.S. Fish & Wildlife	Obtain necessary permits.
Service	 Ask how their agency's national plan proposes to address
	wildlife issues.

State veterinarian's office and USDA APHIS - Area Veterinarian-in-Charge (AVIC)	 Reiterate that the NPS is concerned about the potential impact of HPAI on park resources and has concerns about management requirements if the disease occurs in the U.S. Share NPS mission and willingness to cooperate. Share NPS HPAI Preparedness and Communication Plan. Share contact information for NPS Wildlife Health. Discuss management of domestic birds to minimize contact with wild birds. Ask them to keep the NPS informed as appropriate and to contact the park if a suspect case (or confirmed positive case) is reported in or near an NPS unit.
State Public Health Department	 Share information about NPS preparations and communication materials. Offer to cooperate in any state or community efforts should they become necessary. Share contact information for NPS Risk Management and Public Health.
Entities with shared boundaries: other federal agencies, state parks, tribes, and counties.	 Discuss available baseline information (e.g., migration patterns, congregation areas of high priority species, or known interactions between wild and domestic birds). Identify major issues and concerns. Share NPS mission and willingness to cooperate. Share NPS HPAI Preparedness and Communication Plan. Share avian surveillance plans and results. Ask how they would deal with wildlife concerns related to HPAI. Ask them to keep the NPS informed as appropriate. Ask them if they will contact the park if they have a suspect case (or confirmed positive case).
Poultry/domestic fowl operations in or near the park.	 Reiterate that the NPS is concerned about the potential impact of HPAI on park resources and has concerns about management requirements if the disease occurs in the U.S. Ask if they are aware of how to monitor for HPAI, how to protect their flocks, and who to contact if they have concerns (their private veterinary practitioner would be a good place to start). Share general aspects of the NPS HPAI plans. Inform them that poultry and other domestic fowl in the park will be managed or removed if HPAI is detected in the area.

STEP 3: Provide basic information to employees and have information available for the public.

General background information should be provided to all employees so that they are aware of the disease and its potential threat to park resources and human health. They should also be made aware that the NPS has a Wildlife Preparedness and Communication Plan as well as a Response Plan for wildlife. The Department of the Interior and NPS also have

developed plans for human pandemic planning and response. Specific categories of employees may require additional training or information (Table 2).

A template of sample information that could be provided to employees and visitors who inquire about the disease is in Appendix 6. Methods of distribution can include email, hard copies posted on bulletin boards and sent to individual mailboxes, all-employee meetings, and servicewide electronic training events. A handout could be prepared so that it would be made available if members of the public inquire about the disease. NPS-related information on HPAI and links to sites with more detailed information on HPAI is currently posted at http://www.nps.gov/public_health/zed/ai/ai.htm and will be updated as additional information becomes available.

Table 2. Information to provide to employees.

Employee category	Information provided		
All personnel	 General information on disease and its potential threats to resources and human health. Contact information for HPAI coordinator and how to report 		
	unusual mortality events.General sanitation, hygiene, and health precautions (Appendix 7).		
	 International travel alert if traveling to HPAI affected area (Appendix 8). 		
Natural resources staff	Training on wildlife disease investigation and associated personal safety and PPE (Appendix 7).		
	 Contact information for servicewide Wildlife Health, Public Health, and Risk Management Programs. 		
Park residents	Be sure that they are aware of the disease and the potential threat to park resources. Ensure that they deal with their private veterinary practitioner for domestic animal health issues.		
	 Inform them of management restriction plans for domestic and captive birds should the threat of HPAI increase (See Step 7). 		
Concessioners	 General information on the background of this disease and potential connections/affects on park operations. NPS planning. 		
	 Contact information for various NPS subject areas. Travel guidance to affected areas. 		
	 Model information for visitors if front desks, etc. have visitor inquiries. 		
	 Inform of management restriction plans for domestic and captive birds should the threat of HPAI increase (See Step 7). 		

STEP 4: Evaluate the potential for the disease to affect park resources and visitors.

Each park HPAI coordinator should evaluate resources that may be affected. An assessment would consider factors that determine the susceptibility of the NPS unit to an HPAI outbreak. These factors include, but are not limited to, proximity to a case in wild or

domestic birds, movement of migratory birds into the park from affected areas (e.g., via flyways), congregation of birds, presence of domestic fowl, and human factors. Some factors to consider in the assessment are included in Table 3.

For additional details regarding factors to consider, see the HPAI Situation Analysis Form (Appendix 9).

Table 3. Examples of factors to consider in an HPAI assessment.

Resource or activity	Comments
Migratory birds	Species present; concentrations of waterfowl or shorebirds; migration of birds in from affected areas.
Presence of domestic poultry or fowl	Species present and status (feral, under special use permit, pet).
Threatened and endangered species (T&E)	Potentially affected avian or mammalian (e.g., carnivore) species
Employee information and training	See Step 3 and Step 6. Screening of employees arriving from affected areas.
Researchers and research projects	See Step 3 and Step 6, Information, public contact with animals
Park residents	Maintenance of domestic poultry or fowl.
Volunteers	See Step 3 and Step 6
Agency sponsored foreign visitor or employee travel to or from foreign countries	See Step 3 and Step 6
Visitors	See Step 3 and Step 6, Information, public contact with animals, foreign travel
Park Operational Activities	Enforcement, education, maintenance, resource operations, public information office; poultry/domestic fowl in pastoral scenes; feral or exotic avian species.
Concession Operations	Maintenance of domestic poultry or fowl. Screening of employees arriving from affected areas.
Recreational Activities	Hiking, trails, roads; feeding birds; falconry.
Points of contact with responsible agencies or individuals	List of names and numbers

Additional actions to take when HPAI occurs in North America or when migratory birds arrive via flyways from affected areas

STEP 5: Assess the local circumstances in coordination with cooperating agencies.

Park managers or the HPAI coordinator should contact the appropriate cooperating agencies and re-evaluate their particular situation. Discussion topics may include planning efforts, surveillance activities, and jurisdictional issues should disease detection occur. Additional agencies and entities that have interaction or common borders with a park could also be contacted to confirm that they are aware of the disease threat and what they can do. These contacts will vary based on park location and operations.

Subsequent steps in the Preparedness and Communications Plan include wildlife disease surveillance and detection actions and other actions that potentially require increased employee involvement, increased interagency and public communication, and increased visitor management.

STEP 6: Working with cooperating agencies, provide information to employees and the public.

Provide updated information to employees and the public on what is being done at the park, regional, and national level to respond to the threat of HPAI if it should occur in the area, and what they can do to help protect the parks. Information on relative risk should be provided to help park staff, visitors, and the general public in understanding disease risk to humans. Additional topics may be discussed with user groups previously identified. The list of contacts also may be broadened to include, for example, specialized use groups (Table 4).

Many methods can be used to communicate information about HPAI and preventing its spread. Target audiences include park staff, concessioners, park partners, permit holders, inholders, neighboring agencies, news media, and local communities. Methods of communication may include electronic mail, all-employee and employee group (e.g., law enforcement refresher) meetings, community meetings, postings and signage, hard copy mailings, personal contact, interpretive programs, faxes and websites.

Appendix 6 provides suggested information to use as a basis for a handout, press release and public service announcements. Additional current information will be posted at http://www.nps.gov/public_health/zed/ai/ai.htm.

Table 4. Additional user group contacts and discussion topics.

User group	Discussion topics
Employees	Up-to-date information on park risk status.
	Good hygiene reminders.
	Importance of surveillance efforts and reporting.
Poultry/domestic fowl/ captive birds:	Importance of separation between domestic and
Operators of pastoral scenes	wild birds.
Park residents with birds	Management actions (See Step 7).
• Falconers	
Bird hunters	Provide information on safe handling and
	preparation of harvested birds.
	Handouts from state wildlife management/ public health agencies or USEWS
Groups providing feed to migratory	public health agencies or USFWS
birds:	 Importance of reducing artificial congregations to reduce potential for disease transmission.
Recreational waterfowl feeders	Management actions (See Step 7).
• Farmers	Wallagement actions (coo ctop 1).
Hunters	
Research permit holders	Assure that avian researchers are aware of the
·	threat of HPAI and implement appropriate personal
	safety practices and measures to prevent diseases
	transmission.
	Cooperate with researchers performing HPAI live
Valuataasa	bird surveillance
Volunteers	If interaction with animals, ensure formal agreement as volunteer and provide training as appropriate
Human-use interests:	Assure operators that NPS is aware of HPAI and its
Operators of tour groups	potential threat to park resources and human health.
Gateway communities	Inform them that if the area were classified as a
Chamber of commerce	Control Area or Surveillance Zone by USDA APHIS
	there would likely be some impacts on park use.
All visitors and user groups	Encourage reporting of wildlife mortality events,
	particularly in birds.
	Observe wildlife from a distance.
	Communicate relative risk (e.g., why PPE is required for steff despite law risk to others)
	required for staff despite low risk to others).

STEP 7: Implement preventative management actions to reduce the risk of HPAI.

Most of the HPAI prevention responsibilities of the Federal government rest with United States Department of Agriculture, Animal and Plant Health Inspection Service (USDA APHIS) and Department of Health and Human Services (HHS). However, the NPS can take some preventative management actions to minimize the risk of introduction of HPAI into wild birds and to decrease the likelihood of spread from individual migratory birds to bird populations or humans (Table 5).

Table 5. Management actions to reduce the risk of HPAI in the park.

Management objective	Action
Minimize interaction between domestic and wild birds.	 Remove non-critical poultry/domestic fowl, including those in residence areas, pastoral scenes, and that are feral/trespass. Move critical poultry/domestic fowl indoors. Require pet birds (e.g., psitticines) in residence areas be kept indoors. Enforce existing regulations or consider restrictions on falconry. Assist regulatory authorities (e.g., USDA) in enforcing movement restrictions on domestic birds or bird parts through parks. Enact measures to avoid human movement of the virus between wild and domestic birds (e.g., by
Reduce artificial congregations of birds.	 biologists handling birds) Enforce existing, or enact new, regulations to prevent the feeding of birds (personal bird feeders may be exempted). Enact measures to reduce the artificial congregation of birds (e.g., over grain in fields or as pest species).

STEP 8: Surveillance and detection action implementation.

Highly pathogenic avian influenza H5N1 virus has caused mortality in over 40 species of free-ranging wild birds. While not all species infected will necessarily exhibit clinical disease, the current virus strain(s) have caused morbidity and mortality in a variety of avian species, particularly waterfowl and shorebirds. A list of affected species is available at http://www.nwhc.usgs.gov/disease_information/avian_influenza/affected_species_chart.jsp. Five surveillance strategies have been identified for collecting monitoring and surveillance data on H5N1 virus in wild birds (Appendix 10). The systematic investigation of morbidity and mortality events in wild birds to determine if H5N1 is playing a role in causing illness and death offers the highest and earliest probability of detecting the virus if it is introduced by, or to, migratory birds in the U.S. At this step, investigation of morbidity and mortality events will be used as the primary means for surveillance and detection of H5N1 in the National Park System (Table 6).

It is important to emphasize that morbidity and mortality events in wild birds can be due to a variety of causes. Diagnostic testing is required to determine cause of death and to refute or confirm infection with HPAI. Instructions for implementing HPAI surveillance are included in the NPS Highly Pathogenic Avian Influenza in Wildlife Response Plan. While awaiting diagnostic results from an HPAI-suspicious avian mortality event, interim actions may need to be taken (Table 7). Notification of the regional HPAI coordinator and national subject matter experts should occur to ensure appropriate level of response and communication based on, for example, the DOI Pandemic Influenza Preparedness and Response Plan.

Table 6. Components of HPAI surveillance and detection activities.

Action	
Regulatory compliance	Complete necessary NEPA requirements.
	Assure appropriate permits.
Procure sampling/shipping materials	Carcass bags, shipping boxes, ice, disinfectantPPE
	Carcass transportation
Obtain necessary training for	Provided by NPS, other DOI bureaus or other
investigating avian mortality events	cooperators
Obtain necessary employee health	Respirator use
review	Vaccination advisement
	Availability of antiviral drugs
Identify laboratory for sample	USGS National Wildlife Health Center
submission	Other veterinary laboratories certified to conduct Asian H5N1 virus diagnostics (confirm with lab)
Identify priority species	Lists will be developed by Flyway Councils
	Bird species migrating from affected areas
	Waterfowl and shorebirds
	Bird species with high infection rates (currently unknown)
Reporting system	Identify key contact individuals
	 Develop system for reporting sick or dead birds by employees, visitors, and residents
Respond to mortality events	Communication of events
	Evaluation of importance
	Available trained staff
	Transportation and logistics
Implement active surveillance and	As risk increases, seek out mortality events rather
additional surveillance strategies	than passively awaiting reporting.
	Implement other surveillance strategies as needed
	on a site-specific basis.

Table 7. Steps to take while awaiting HPAI diagnostic results.

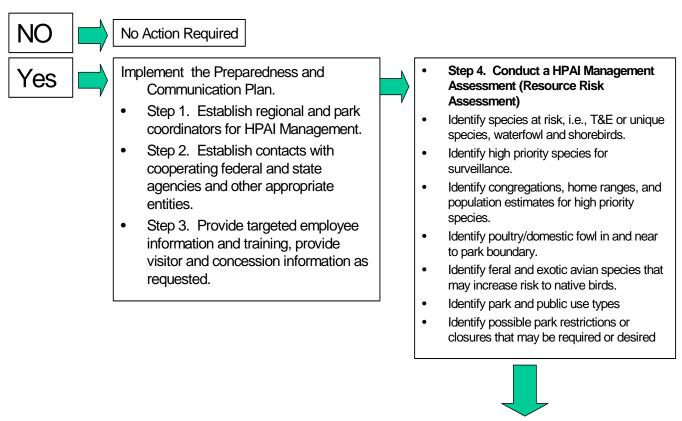
Action	
Event investigation	 Document mortality event (e.g., location, species, age class, numbers). Maintain surveillance of site. Collect carcasses and implement biosafety measures as instructed by experts contacted. Assess need for involvement/onsite consultation by subject matter experts.
Consultation with NPS regional and	Wildlife health
national programs	Public health
	Risk management
	Public affairs
	Directorate (based on assessment of risk)
Companyation	Review National and Departmental Plans
Communication	 Provide site specific information for press releases (press releases will be made at a higher level—DOI or USDA) Contact: State wildlife management agency State veterinarian's office State department of health USDA APHIS USGS USFWS
Human safety	 Provide educational information to visitors. Limit visitation to affected area if directed by experts contacted. If this step is necessary, prepare decision document for superintendent and interpretive information to visitors. Assess employee health risk and implement necessary actions.

When To Move To The Response Plan

ACTION FLOWCHART for Moving Through the Preparedness and Communication Plan and Response Plan

- This Action Flowchart has been developed to assist or provide guidance to managers in determining when or whether to move from the HPAI preparedness and communication planning stage to the HPAI response stage. This decision is based on the current situation in the area of the park. The process starts with the preparedness and communication plan which is a limited measured response designed to provide park managers with the necessary information to identify and implement appropriate management actions and concerns
- Park Managers should be advised that should a suspect or confirmed case of HPAI H5N1 be identified in or adjacent to the United States that the USDA, Animal and Plant Health Inspection Service may establish a Control Area and Surveillance Zone which may include units of the National Park Service. Should such Control Areas and Surveillance Zones be established by APHIS, NPS units may be required to go directly to implementing all or portions of the NPS Response Plan. In order to establish and maintain a measured response, communications between NPS and cooperators is essential.

Situation: A highly pathogenic avian influenza virus is identified that has the potential to enter the North American continent, Hawaii, and U.S. Territories through domestic animals, wildlife, humans, contaminated material, or other means.



If disease surveillance results in detection of a suspected highly pathogenic avian influenza virus in the park or if the park is included in a USDA -defined Control Area or Surveillance Zone -- **INITIATE THE RECOMMENDED NPS RESPONSE PLAN**.

Situation: Highly pathogenic avian influenza is confirmed to be present in the North American continent, Hawaii, or U.S. Territories or migratory birds arrive via affected flyway.

- Review the HPAI Management Assessment in light of the facts specific to the outbreak.
- Proximity to park boundary or affected flyway
- Cooperation with other agencies and their actions
- Consider additional proactive park, public, and other agency information and education



- Step 5. Contact cooperating agencies and other appropriate entities.
- Step 6. Increase information flow to employees, visitors, and partners.
- Step 7. Implement preventative management activities.
- Step 8. Implement disease surveillance.
- Assess the situation and, in coordination with cooperating agencies identify the need for additional actions.



- If disease surveillance results in detection of an avian influenza virus in the park -- INITIATE THE RECOMMENDED NPS RESPONSE PLAN.
- If this is an initial detection in the geographic area, request an Incident Management Team.



- If the park is within a Control Area or Surveillance Zone -- INITIATE THE RECOMMENDED NPS RESPONSE PLAN.
- If this is an initial detection in the geographic area, request either an Incident Management Team or appropriate subject matter experts.

APPENDIX 1. State, Territorial, and Provincial Fish and Wildlife Agencies

http://www.iafwa.org/members/member_information.htm

❖ ALABAMA

Mr. M.N. (Corky) Pugh, Director Division of Wildlife & Freshwater Fisheries Alabama Department of Conservation & Natural Resources 64 N. Union Street Montgomery AL 36130 (334) 242-3849/fax 334-242-3032 Website: www.outdooralabama.com

* ALASKA

Mr. McKie Campbell, Commissioner Alaska Department of Fish & Game P.O. Box 25526 Juneau AK 99802-5526 (907) 465-4100/fax 907 465-2332 Website: www.state.ak.us/local/akpages/FISH.GAME/

www.state.ak.us/local/akpages/FISH.GAME/ adfghome.htm

ARKANSAS

Mr. Scott Henderson, Director Arkansas Game & Fish Commission #2 Natural Resources Drive Little Rock AR 72205 (501) 223-6305/fax 501-223-6448 Website: www.agfc.state.ar.us/

❖ ARIZONA

Mr. Duane Shroufe, Director Arizona Game & Fish Department 2222 West Greenway Road Phoenix AZ 85023-4312 (602) 789-3278/fax 602-789-3299 Website: www.azgfd.com/

❖ CALIFORNIA

Mr. Ryan Broddrick, Director California Department of Fish & Game P.O. Box 944209 Sacramento CA 94244-2090 (916) 653-7667/fax 916-653-1856 Website: www.dfg.ca.gov/dfghome.html

COLORADO

Mr. Bruce McCloskey, Director Colorado Division of Wildlife 6060 Broadway Denver CO 80216 (303) 291-7208/fax 303-294-0874 Website: www.wildlife.state.co.us/

***** CONNECTICUT

Mr. Edward Parker
Chief, Bureau of Natural Resources
Connecticut Department of Environmental
Protection
79 Elm Street
Hartford CT 06106-5127
(860) 424-3010/fax 860-424-4078
Website: www.dep.state.ct.us/

❖ DELAWARE

Mr. Patrick Emory, Director Delaware Division of Fish & Wildlife 89 Kings Highway Dover DE 19901 (302) 739-5295/fax 302-739-6157 Website: www.dnrec.state.de.us/fw/

❖ DISTRICT OF COLUMBIA

Mr. Ira Palmer
Fisheries & Wildlife Program Manager
Environmental Health Administration
Fisheries and Wildlife Division
51 N Street, NE, 5th Floor
Washington DC 20002-3323
(202) 535-2266/fax 202-535-1373
Website:
www.dchealth.com/dcfishandwildlife

❖ FLORIDA

Mr. Kenneth Haddad, Executive Director Florida Fish & Wildlife Conservation Commission 620 S. Meridian Street Tallahassee FL 32399-1600 (850) 488-2975/fax 850-921-5786 Website: www.fcn.state.fl.us/gfc/home.html

❖ GEORGIA

Mr. Dan Forster, Director Georgia Wildlife Resources Division 2070 US Highway 278, SE Social Circle, GA 30025 (770) 918-6401/fax 706-557-3030 Website: www.dnr.state.ga.us/

HAWAII

Mr. Peter Young, Chairperson Hawaii Department of Land and Natural Resources PO Box 621 Honolulu, HI 96809 (808) 587-0401/fax 808-587-0390 Website: www.state.hi.us/dlnr/

❖ IOWA

Mr. Jeff Vonk, Director lowa Department of Natural Resources East Ninth & Grand Avenue Des Moines IA 50319-0034 (515) 281-5385/fax 515-281-6794 Website: www.state.ia.us/government/dnr

Mr. Mike Brandrup, Administrator Conservation and Recreation Division Iowa Department of Natural Resources East Ninth & Grand Avenue Des Moines, IA 50319-0034 (515) 242-5948/fax 515-281-6794 Website: www.state.ia.us/government/dnr

❖ IDAHO

Mr. Steve Huffaker, Director Idaho Fish & Game Department Box 25, 600 South Walnut Boise ID 83707 (208) 334-5159/fax 208-334-4885 Website: www2.state.id.us/fishgame/fishgame.html

❖ ILLINOIS

Joel Brunsvold, Director Illinois Department of Natural Resources One Natural Resources Way Springfield IL 62702-1271 (217) 785-0075/fax 217-785-9236 Website: http://dnr.state.il.us/

❖ INDIANA

Mr. Glen Salmon, Director Division of Fish & Wildlife Indiana Department of Natural Resources 402 West Washington Street, Room W-273 Indianapolis IN 46204 317-232-4091/fax 317-232-8150 Website: www.state.in.us/dnr/fishwild

* KANSAS

Mr. Keith Sexson Assistant Secretary, Wildlife Operations Kansas Department of Wildlife & Parks 512 SE 25th Avenue Pratt KS 67124-8174 (316) 672-5911/fax 316-672-6020 Website: http://www.kdwp.state.ks.us/

*** KENTUCKY**

Mr. C. Thomas Bennett, Commissioner Kentucky Dept. of Fish/Wildlife Resources One Game Farm Road Frankfort KY 40601 (502) 564-7109X333/fax 502-564-6508 Website: http://www.kdfwr.state.ky.us/

❖ LOUISIANA

Mr. Dwight Landreneau, Secretary Department of Wildlife and Fisheries P. O. Box 98000 Baton Rouge, LA 70898-9000 (225) 765-2623/FAX: (225) 765-2607 Website: http://www.wlf.state.la.us/

❖ MASSACHUSETTS

Mr. Wayne MacCallum, Director Division of Fisheries & Wildlife Massachusetts Department of Fisheries, Wildlife & Environmental Law Enforcement One Rabbit Hill Road Westborough MA 01581 (508) 792-7270/fax 508-792-7275 Website: http://www.state.ma.us/dfwele/dfw

❖ MARYLAND

Mr. Paul Peditto
Director, Wildlife & Heritage Service
Maryland Department of Natural Resources
580 Taylor Ave. E-1
Annapolis MD 21401
(410) 260-8549/fax (410) 260-8595
Website: http://www.dnr.state.md.us/

♦ MAINE

Mr. Roland D. Martin, Commissioner Maine Department of Inland Fisheries & Wildlife 284 State Street, Station #41 Augusta ME 04333 (207) 287-5202/fax 207-287-6395 Website: www.janus.state.me.us/ifw/index.htm

❖ MICHIGAN

Ms. Rebecca Humphries, Director Michigan Department of Natural Resources P.O. Box 30028 Lansing MI 48909 (517) 373-2329/fax 517-335-4242 Website: http://www.dnr.state.mi.us/

❖ MINNESOTA

Mr. John Guenther, Director Division of Fish and Wildlife Minnesota Department of Natural Resources 500 Lafayette Road St. Paul MN 55155-4007 (651) 297-4218/fax (651) 297-7272 Website: http://www.dnr.state.mn.us/

❖ MISSOURI

Mr. John D. Hoskins, Director Missouri Department of Conservation P.O. Box 180 Jefferson City MO 65102-0180 (573) 522-4115/fax 573-751-4467 Website: www.conservation.state.mo.us/

❖ MISSISSIPPI

Dr. Sam Polles, Executive Director Mississippi Department of Wildlife, Fisheries & Parks 2906 Building, P.O. Box 451 Jackson MS 39205 (601) 432-2001/fax 601-432-2024 Website: http://www.mdwfp.com/

❖ MONTANA

Mr. M. Jeff Hagener, Director Montana Department of Fish, Wildlife & Parks P O Box 200701 Helena MT 59620-0701 (406) 444-3186/fax 406-444-4952 Website: http://fwp.state.mt.us/

❖ NEBRASKA

Mr. Rex Amack, Director Nebraska Game & Parks Commission 2200 North 33rd, Box 30370 Lincoln NE 68510 (402) 471-5539/fax 402-471-5528 Website: www.ngpc.state.ne.us/homepage.html

❖ NEVADA

Mr. Terry R. Crawforth, Administrator Nevada Department of Wildlife 1100 Valley Road Reno NV 89512 (775) 688-1599/fax 775-688-1595 Website: http://www.ndow.org

❖ NEW HAMPSHIRE

Mr. Lee Perry, Executive Director New Hampshire Fish & Game Department 11 Hazen Drive Concord NH 03301 (603) 271-3422/fax 603-271-1438 Website: http://www.wildlife.state.nh.us/

❖ NEW JERSEY

Mr. David Chanda, Director New Jersey Division of Fish and Wildlife P.O. Box 400 Trenton NJ 08625 (609) 292-9410/fax 609-292-8207 Website: http://www.state.nj.us/dep/fgw/

❖ NEW MEXICO

Dr. Bruce Thompson, Director New Mexico Game & Fish Department One Wildlife Way Santa Fe NM 87507 505.476.8008/fax 505.476.8124 Website: http://www.gmfsh.state.nm.us/

❖ NEW YORK

Mr. Gerry Barnhart, Director Div. of Fish, Wildlife & Marine Resources NYS Dept. of Environmental Conservation 625 Broadway, 5th Floor Albany NY 12233-4750 518-402-8924 /fax 518-402-8925 Website: http://www.dec.state.ny.us/

❖ NORTH CAROLINA

Mr. Charles Fullwood, Executive Director N. Carolina Wildlife Resources Commission 512 N. Salisbury Street Raleigh NC 27604-1188 (919) 733-3391/fax 919-733-7083 Website: http://www.ncwildlife.org/

❖ NORTH DAKOTA

Mr. Dean Hildebrand, Commissioner North Dakota Game & Fish Department 100 North Bismarck Expressway Bismarck ND 58501 (701) 328-6300/fax 701-328-6352 Website: http://www.state.nd.us/gnf/

❖ OHIO

Mr. Steven A. Gray, Chief Ohio Division of Wildlife 2045 Morse Road, Building G Columbus OH 43229-6605 (614) 265-6304/fax 614-262-1143 Website: www.dnr.state.oh.us/odnr/wildlife

❖ OKLAHOMA

Mr. Greg Duffy, Director Oklahoma Dept. of Wildlife Conservation P.O. Box 53465 Oklahoma City OK 73152-3465 (405) 521-4660/fax405-521-6505 Website: www.wildlifedepartment.com/

❖ OREGON

Mr. Lindsay Ball, Director Oregon Department of Fish & Wildlife 3406 Cherry Avenue N.E. Salem, OR 97303-4924 (503) 947-6044 /fax (503) 947-6042 Website: http://www.dfw.state.or.us/

Mr. Carl G. Roe, Executive Director

❖ PENNSYLVANIA

Pennsylvania Game Commission 2001 Elmerton Avenue Harrisburg PA 17110-9797 (717) 787-3633/fax 717-772-0502 Website:

www.state.pa.us/PA_Exec/PGC/index.htm

❖ PEURTO RICO

Mr. Craig G. Lilyestrom
Director, Marine Resources Division
Puerto Rico Dept. of Natural Resources
PDA 3 1/2 Ave.
Munoc Rivera
Puerta de Tierra Station
P.O. Box 9066600
San Juan PR 00906-6600
(787) 723-3090/fax 787-724-0365
Website: http://www.drnapr.com/

❖ RHODE ISLAND

Mr. Michael Lapisky, Acting Chief Rhode Island Division of Fish & Wildlife Stedman Government Center 4808 Tower Hill Road Wakefield RI 02879 (401) 789-3094/fax 401-783-4460 Website: www.state.ri.us/dem/programs/bnatres/fishwild/index.htm

❖ SOUTH CAROLINA

Mr. John Frampton, Director South Carolina Dept. of Natural Resources P.O. Box 167 Columbia SC 29202 (803) 734-4007/fax 803-734-6310 Website: http://water.dnr.state.sc.us/

❖ SOUTH DAKOTA

Mr. John Cooper, Secretary South Dakota Game, Fish and Parks Department 523 East Capitol Pierre SD 57501-3182 (605) 773-3387/fax 605-773-6245 Website: http://www.state.sd.us/gfp/

❖ TENNESSEE

Mr. Gary T. Myers, Executive Director Tennessee Wildlife Resources Agency P.O. Box 40747 Nashville TN 37204 (615) 781-6552/fax 615-781-6551 Website: www.state.tn.us/twra/index.html

❖ TEXAS

Mr. Robert L. Cook, Executive Director Texas Parks & Wildlife Department 4200 Smith School Road Austin TX 78744 (512) 389-4802/fax 512-389-4814 Website: http://www.tpwd.state.tx.us/

US VIRGIN ISLANDS

Dr. Barbara Kojis
Director, Division of Fish and Wildlife
Department of Planning & Natural
Resources
6291 Estate Nazareth 101
St. Thomas VI 00802
(340) 775-6762/Fax 340-775-3972

UTAH

Mr. Miles Moretti, Acting Director Utah Division of Wildlife Resources 1594 W. North Temple, Suite 2110 P.O. Box 146301 Salt Lake City UT 84114-6301 (801) 538-4703/fax 801-538-4709 Website: www.nr.state.ut.us/dwr/dwr.htm

❖ VIRGINIA

Mr. William L. Woodfin, Jr., Director Virginia Department of Game & Inland Fisheries 4010 W. Broad Street, Box 11104 Richmond VA 23230 (804) 367-9231/fax 804-367-0405 Website: http://www.dgif.state.va.us/

❖ VERMONT

Mr. Wayne Laroche, Commissioner Vermont Department of Fish & Wildlife 103 S. Main Street, 10 South Waterbury VT 05671-0501 (802) 241-3730/fax 802-241-3295 Website:

www.anr.state.vt.us/fw/fwhome/index.htm

❖ WASHINGTON

Mr. Jeff Koenings, Director Washington Dept. of Fish and Wildlife 600 Capitol Way North Olympia WA 98501-1091 (360) 902-2225/fax 360-902-2947 Website: http://www.wa.gov/wdfw/

* WISCONSIN

Mr. Scott Hassett, Secretary Wisconsin Dept. of Natural Resources Box 7921 Madison WI 53707-7921 (608) 266-2621/fax 608-266-6983 Website: http://www.dnr.state.wi.us/

❖ WEST VIRGINIA

Mr. Curtis Taylor, Chief Wildlife Resources Section West Virginia Division of Natural Resources 1900 Kanawha Boulevard, East Charleston WV 25305 (304) 558-2771/fax 304-558-3147 Website: http://www.dnr.state.wv.us/

***** WYOMING

Mr. Terry Cleveland, Interim Director Wyoming Game & Fish Department 5400 Bishop Boulevard Cheyenne WY 82006 (307) 777-4501/fax 307-777-4699 Website: http://gf.state.wy.us/

❖ SAIPAN

Dr. Joaquin A. Tenorio, Secretary
Department of Lands & Natural Resources
P.O. Box 10007
Saipan, MP 96950
(670) 322-9834/Fax: (670) 322-2633
Website: http://www.dfw.gov.mp/default.htm

❖ GUAM

Mr. Gerry Davis, Acting Chief Division of Aquatic & Wildlife Resources Department of Agriculture 192 Dairy Road Mangilao GU 96923 671-735-3984 Fax: 671-734-6570

❖ AMERICAN SAMOA

Mr. Philip Langford
Marine and Wildlife Resources Department
P.O. Box 3730
Pago Pago AS 96799
(684) 633-4456/Fax (684) 633-5944
Website: www.asggov.com/departments/dmwr.asg.htm

❖ ALBERTA

Mr. Ken Ambrock, Director
Fish and Wildlife Management Division
Natural Resources Service - Alberta
Environment
Main Floor, South Petroleum Plaza
9915 - 108 Street
Edmonton ALB T5K 2G8 CANADA
Phone: (780) 427-3809
Fax: (780) 422-9557
Website: http://www.gov.ab.ca/env/fishwl.html

❖ MANITOBA

Mr. Jack Dubois, Director, Wildlife Branch Manitoba Department of Natural Resources Box 24, 200 Saulteaux Crescent Winnipeg MAN R3J 3W3 CANADA Phone: (204) 945-7761 Fax: (204) 945-3077 Website: http://www.gov.mb.ca/natres/

❖ NEW BRUNSWICK

Mr. Mike Sullivan, Executive Director Fish & Wildlife Branch Dept. of Natural Resources & Energy 349 King Street Fredericton, NB E3B 5H1 CANADA Phone: (506) 453-2433 Fax: (506) 453-6699 http://www.gov.nb.ca/0078/

❖ NOVIA SCOTIA

Mr. Barry Sabean, Director of Wildlife Department of Natural Resources 136 Exhibition Street Kentville, Nova Scotia B4N 4E5 CANADA

Phone: (902) 679-6139 Fax: (902) 679-6176 http://www.gov.ns.ca/natr/

❖ NORTHWEST TERRITORIES

Ms. Susan Fleck
Director, Wildlife and Fisheries Division
Dept. of Resources, Wildlife and Economic
Development
Govt of Northwest Tarritories

Govt. of Northwest Territories Scotia Centre, 5th Floor, #600, 5102 50th Avenue

Yellowknife, NWT X1A 3S8 CANADA

Phone: (867) 873-8064 Fax: (867) 873-0293

http://www.nwtwildlife.rwed.gov.nt.ca/

❖ ONTARIO

Mr. Cameron Mack Director, Fish and Wildlife Branch Ontario Ministry of Natural Resources 300 Water Street, 5th Floor P.O. Box 7000 Peterborough Ontario K9J 8M5 CANADA

Phone: (705) 755-1909 Fax: (705) 755-1900

http://www.mnr.gov.on.ca/MNR/fwmenu.html

❖ SASKATCHEWAN

Mr. Dennis Sherratt Director, Wildlife Branch Saskatchewan Natural Resources 3211 Albert Street Regina, Saskatchewan S4S 5W6 CANADA Phone: (306) 787-2314

Fax: (306) 787-2314 Fax: (306) 787-9544 http://www.se.gov.sk.ca/

APPENDIX 2. Contact Information for State and Territorial Veterinarians

http://www.usaha.org/members.shtml#agency

❖ ALABAMA

Dr. Anthony G. Frazier 1445 Federal Drive Montgomery, AL 36107 (334) 240-7253 Fax: (334) 240-7198 tony.frazier@agi.alabama.gov

ALASKA

Dr. Bob Gerlach 550 S. Alaska St., Suite 6 Palmer, AK 99645 (907) 269-7635 or (907) 745-3236 Fax: (907) 745-8125 bob gerlach@dec.state.ak.us

❖ ARIZONA

Dr. Rick Willer 1688 W. Adams, Phoenix, AZ 85007 (602) 542-4293 Fax: (602) 542-4290 rwiller@azda.gov

❖ ARKANSAS

Dr. George Badley Mailing Address: P. O. Box 8505 Little Rock, AR 72215 #1 Natural Resources Drive Little Rock, AR 72205 (501) 907-2400 Fax: (501) 907-2425 pbadle@arlpc.org

♦ CALIFORNIA

Dr. Richard E. Breitmeyer 1220 N Street, Suite 409, Fourth Floor Sacramento, CA 95814 (916) 654-0881 Fax: (916) 651-0713 rbreitmeyer@cdfa.ca.gov

COLORADO

Dr. Wayne E. Cunningham 700 Kipling St., Suite 4000 Lakewood, CO 80215 (303) 239-4161 Fax: (303) 239-4164 wayne.cunningham@ag.state.co.us

❖ CONNECTICUT

Dr. Mary Lis 165 Capitol Avenue, Room G-8A Hartford, CT 06105 (860) 713-2505 Fax: (860) 713-2515 Mary.Lis@po.state.ct.us

❖ DELAWARE

Dr. Michael Vanderklok 2320 S. DuPont Highway Dover, DE 19901 (302) 739-4811 Fax: (302) 697-4451 michael.vanderklok@state.de.us

❖ FLORIDA

Dr. Thomas J. Holt 335 Mayo Bldg., 407 South Calhoun Street Tallahassee, FL 32399-0800 (850) 410-0914 Fax: (850) 410-0915 holtt@doacs.state.fl.us

❖ GEORGIA

Dr. Lee M. Myers 19 Martin Luther King Jr. Dr. Capitol Square, Room 106 Atlanta, GA 30334-4201 (404) 656-3671 Fax: (404) 657-1357 Imyers@agr.state.ga.us

❖ GUAM

Dr. Steven Nusbaum P.O. Box 739 Agana, Guam 96910 (671) 734-3490 ext. 9

* HAWAII

Dr. Jim Foppoli 99-941 Halawa Valley St. Aiea, HI 96701 (808) 483-7111 Fax: (808) 483-7110 james.foppoli@gte.net

❖ IDAHO

Dr. Gregory A. Ledbetter 2270 Old Penitentiary Road Boise, ID 83707 (208) 332-8540 Fax: (208) 334-4062 gledbetter@idahoag.us

❖ ILLINOIS

Dr. Mark Ernst 801 E. Sangamon Ave. State Fairgrounds Springfield, IL 62794-9281 (217) 782-4944 Fax: (217) 524-7702 mernst1@agr.state.il.us

❖ INDIANA

Dr. Bret D. Marsh 805 Beachway Drive, Suite 50 Indianapolis, IN 46224-7785 (317) 227-0300 Fax: (317) 227-0330 bmarsh@boah.state.in.us

❖ IOWA

Dr. John Schiltz
Animal Industry Bureau
Agriculture & Land Stewardship
Wallace Bldg., 2nd Fl., East 9th & Grand
Des Moines, IA 50319
(515) 281-5305
Fax: (515) 281-4282
John.Schiltz@idals.state.ia.us

* KANSAS

Mr. George Teagarden Livestock Commissioner Kansas Animal Health Department 708 South Jackson Topeka, KS 66603-3714 (785) 296-2326 Fax: (785) 296-1765 gteagarden@kahd.ks.gov

*** KENTUCKY**

Dr. Robert Stout 100 Fairoaks Lane, Suite 252 Frankfort, KY 40601 (502) 564-3956 Fax: (502) 564-7852 Robert.Stout@kyagr.com

***** LOUISIANA

Dr. Maxwell Lea, Jr. 5825 Florida Boulevard, RM 1262 Baton Rouge, LA 70806 (225) 925-3980 Fax: (225) 925-4103 maxwel_I@ldaf.state.la.us

❖ MAINE

Dr. Donald E. Hoenig 28 State House Station Augusta, ME 04333 (207) 287-3701 Fax: (207) 624-5044 donald.e.hoenig@maine.gov

❖ MARYLAND

Dr. Guy Hohenhaus 50 Harry S. Truman Parkway Annapolis, MD 21401 (410) 841-5810 Fax: (410) 841-5999 hohenhgs@mda.state.md.edu

❖ MASSACHUSETTS

Dr. Lorraine O'Connor 251 Causeway St., Suite 500 Boston, MA 02114-2151 (617) 626-1791 Fax: (617) 626-1850 Lorraine.O'Connor@state.ma.us

❖ MICHIGAN

Dr. Steven L. Halstead 525 W. Allegan Lansing, MI 48933 (517) 373-8118 Fax: (517) 241-4502 halsteads@michigan.gov

❖ MINNESOTA

Dr. William L. Hartmann 625 North Robert Street St. Paul, MN 55155 (651) 201-6825 Fax: (651) 296-7417 bill.hartmann@bah.state.mn.us

❖ MISSISSIPPI

Dr. James A. Watson 121 N. Jefferson St. Jackson, MS 39201 (601) 359-1170 Fax: (601) 359-1177 jimw@mdac.state.ms.us

❖ MISSOURI

Dr. Shane Brookshire 1616 Missouri Blvd. Jefferson City, MO 65109 (573) 751-3377 Fax: (573) 751-6919 Shane.Brookshire@mda.mo.gov

❖ MONTANA

Dr. Thomas Linfield 301 N. Roberts Helena, MT 59620-2001 (406) 444-0782 Fax: (406) 444-1929 tlinfield@mt.gov

❖ NEBRASKA

Dr. Dennis A. Hughes 301 Centennial Mall South Lincoln, NE 68509-4787 (402) 471-6806 Fax: (402) 471-6893 dhughes@agr.ne.gov

❖ NEVADA

Dr. David S. Thain 350 Capitol Hill Ave. Reno, NV 89502-2992 (775) 688-1180 #261 Fax: (775) 688-1178 dthain@agri.state.nv.us

❖ NEW HAMPSHIRE

Dr. Stephen K. Crawford State House Annex, 2nd Floor 25 Capitol Street Concord, NH 03301 (603) 271-2404 Fax: (603) 271-1109 scrawford@agr.state.nh.us

❖ NEW JERSEY

Dr. Nancy Halpern John Fitch Plaza South Warren & Market St. Room 201 Trenton, NJ 08625 (609) 984-8427 Fax: (609) 777-8395 nancy.halpern@ag.state.nj.us

❖ NEW MEXICO

Dr. Steven R. England 300 San Mateo NE – Suite 1000 Albuquerque, NM 87108 (505) 841-6161 Fax: (505) 841-6160 statevetlb@prodigy.net

❖ NEW YORK

Dr. John P. Huntley 1 Winners Circle Albany, NY 12235-0001 (518) 457-3502 Fax: (518) 485-7773 john.huntley@agmkt.state.ny.us

❖ NORTH CAROLINA

Dr. David T. Marshall 1030 Mail Service Center Rm 472, Agriculture Bldg. 2 West Edenton Street Raleigh, NC 27601 (919) 733-5657 Fax: (919) 733-6431 david.marshall@ncmail.net

❖ NORTH DAKOTA

Dr. Susan J. Keller 600 E. Boulevard Ave., Dept. 602 Bismarck, ND 58505 (701) 328-2655 Fax: (701) 328-4567 skeller@state.nd.us

❖ OHIO

Dr. R. David Glauer 8995 E.Main St. Reynoldsburg, OH 43068 (614) 728-6220 Fax: (614)728-6310 glauer@odant.agri.state.oh.us

❖ OKLAHOMA

Dr. Becky Brewer-Walker 2800 N.Lincoln Blvd. Oklahoma City, OK 73152 (405) 522-6134 Fax: (405) 522-0756 bbrewer@oda.state.ok.us

❖ OREGON

Dr. Donald Hansen 635 Capitol St., NE Salem, OR 97301-2532 (503) 986-4680 Fax: (503) 986-4735 DHansen@oda.state.or.us

❖ PENNSYLVANIA

Dr. Paul Knepley 2301 N. Cameron St. Harrisburg, PA 17110-9408 (717) 772-2852 Fax: (717) 787-1868 pknepley@state.pa.us

❖ RHODE ISLAND

Dr. Christopher Hannafin 235 Promenade Street, Room 370 Providence, RI 02908 (401) 222-2781 ext. 4503 Fax: (401) 222-6047 Christopher.hannafin@dem.ri.gov

❖ SAIPAN

Ignacio Delacruz
Department of Land and Natural Resources
Common Wealth of the Northern Mariana
Islands
P.O. Box 10007
Saipan, MP96950
(670) 234-6180
itdlcruz@pticom.com

❖ SOUTH CAROLINA

Dr. John A. Caver Clemson University 500 Clemson Road Columbia, SC 29229 (803) 788-2260 Ext: 234 Fax: (803) 788-8058 jcaver@clemson.edu

❖ SOUTH DAKOTA

Dr. Sam D. Holland 411 S. Fort St. Pierre, SD 57501 (605) 773-3321 Fax: (605) 773-5459 dr.holland@state.sd.us

❖ TENNESSEE

Dr. Ronald B. Wilson P. O. Box 40627 Nashville, TN 37204 (615) 837-5120 Fax: (615) 837-5250 ron.wilson@state.tn.us

❖ TEXAS

Dr. Bob Hillman 2105 Kramer Lane Austin, TX 78758 (512) 719-0700 Fax: (512) 719-0721 bhillman@tahc.state.tx.us

❖ UTAH

Dr. Michael R. Marshall 350 North Redwood Road Salt Lake City, UT 84114-6500 (801) 538-7160 Fax: (801) 538-7169 mmarshall@utah.gov

❖ VERMONT

Dr. Kerry Rood 116 State St., Drawer 20 Montpelier, VT 05602-2901 (802) 828-2421 Fax: (802) 828-5983 drrood@agr.state.vt.us

❖ VIRGINIA

Dr. Richard L. Wilkes Washington Bldg, Suite 101 1100 Bank St., Richmond, VA 23219 (804) 692-0601 Fax: (804) 225-2666 rwilkes@vdacs.virginia.gov

❖ WASHINGTON

Dr. Leonard Eldridge 1111 Washington Street Natural Resources Bldg. Olympia, WA 98504-2577 (360) 902-1878 Fax: (360) 902-2087 leldridge@agr.wa.gov

❖ WEST VIRGINIA

Dr. Joe Starcher 4720 Brenda Lane, Bldg 12, Charleston, WV 25312 (304) 558-2214 Fax: (304) 558-2231 jstarcher@ag.state.wv.us

❖ WISCONSIN

Dr. Robert Ehlenfeldt 2811 Agriculture Drive Madison, WI 53708-8911 (608) 224-4880 Fax: (608) 224-4871 robert.ehlenfeldt@datcp.state.wi.us

❖ WYOMING

Dr. Dwayne C. Oldham 2020 Carey Ave., 4th Floor Cheyenne, WY 82002 (307) 777-6443 Fax: (307) 777-6561 csando1@state.wy.us

APPENDIX 3. Contact Information for Area Veterinarians-in-Charge

http://www.aphis.usda.gov/vs/area_offices.htm

ALABAMA

Dr. O. W. Hester Beard Office Building (Packages) 1445 Federal Drive, Room 218 P.O. Box 70429 (Letters) Montgomery, AL 36107 (334) 223-7141, 47, 48 Fax (334) 223-7352 E-mail: Owen.Hester@usda.gov

ALASKA

Dr. Gary L. Brickler 2604 12th Court, SW, Suite B Olympia, WA 98502 (360) 753-9430 Fax (360) 753-9585 E-mail: Gary.L.Brickler@usda.gov

❖ ARIZONA

Dr. Hortentia Harris 1400 E. Southern Ave., Suite 245 Tempe, AZ 85282 (480) 491-1002 Fax (480) 491-1895 E-mail: Hortentia.D.Harris@usda.gov

❖ ARKANSAS

Dr. Ronnie Blair 1200 Cherry Brook Dr., Suite 300 Little Rock, AR 72211 (501) 224-9515 Fax (501) 225-5823 E-mail: Ronnie.E.Blair@usda.gov

❖ CALIFORNIA

10365 Old Placerville Road, Suite 210 Sacramento, CA 95827-2518 Import/Export Program (916) 854-3900 Fax (916) 363-1125

Administration (916) 854-3950 Fax (916) 363-3919

E-mail: VSCA@aphis.usda.gov

❖ COLORADO

Dr. Roger Perkins 755 Parfet Street, Suite 136 Lakewood, CO 80215 (303) 231-5385 Fax (303) 231-5390

E-mail: Roger.Perkins@usda.gov

❖ FLORIDA

Dr. Robert E. Southall 7022 NW 10th Place Gainesville, FL 32605-3147 (352) 333-3120 Fax (352) 333-6849 E-mail: VSFL@aphis.usda.gov

❖ GEORGIA

Dr. Edgardo Arza 1498 Klondike Rd., Suite 200 Conyers, GA 30094 (770) 922-7860 Fax (770) 483-9000 E-mail: Edgardo.Arza@usda.gov

HAWAII

Dr. Gary L. Brickler 2604 12th Court, SW Suite B Olympia, WA 98502 (360) 753-9430 Fax (360) 753-9585 E-mail: Gary.L.Brickler@usda.gov

❖ IDAHO

Dr. Cynthia Gaborick 9158 West Black Eagle Drive Boise, ID 83709 (208) 378-5631 Fax (208) 378-5637 E-mail: Cynthia.M.Gaborick@usda.gov

ILLINOIS

Dr. Lennis Knight 2815 Old Jacksonville Rd. Suite 104 Springfield, IL 62704 (217) 862-6689 Fax (217) 862-6695 E-mail: Lennis.C.Knight@usda.gov

❖ INDIANA

Dr. Francisco Collazo Mattei 5685 Lafayette Road Suite 400 Indianapolis, IN 46254-6158 (317) 290-3300 Fax (317) 290-3311 E-mail: Francisco.Collazo-Mattei@usda.gov

❖ IOWA

Dr. Kevin L. Petersburg Federal Bldg. Rm. 891 210 Walnut Street Des Moines, IA 50309 (515) 284-4140 Fax (515)284-4156

E-mail: Kevin.L.Petersburg@usda.gov

KANSAS

Dr. Kevin P. Varner 1947 NW Topeka Blvd. Suite F Topeka, KS 66608 (785) 235- 2365 Fax (785) 235-1464 E-mail: Kevin.P.Varner@usda.gov

❖ KENTUCKY

Dr. Barbara A. Bischoff P.O. Box 399 Frankfort, KY 40602 (502) 227-9651 Fax (502) 223-7121

E-mail: Barbara.A.Bischoff@usda.gov

❖ LOUISIANA

Dr. Joel Goldman 5825 Florida Blvd. Rm 1140 Baton Rouge, LA 70806-9985 (225) 389-0436 Fax (225) 389-0524 E-mail: Joel.Goldman@usda.gov

❖ MARYLAND (DE, DC)

Dr. Steven N. Finch 1598 Whitehall Road Suite A Annapolis, MD 21401 (410) 349-9708 Fax (301) 261-8113 E-mail: Steven.N.Finch@usda.gov

❖ MASSACHUSETTS (CT, ME, NH, RI, VT)

Dr. William G. Smith 160 Worcester-Providence Road Sutton Square Plaza Suite 20 Sutton, MA 01590-9998 (508) 865-1421, 22 Fax (508) 865-9317

E-mail: William.G.Smith@usda.gov

❖ MICHIGAN

Dr. Reed Macarty 3001 Coolidge Road, Suite 325 East Lansing, MI 48823 (517) 324-5290 Fax (517) 324-5289 E-mail: Reed.E.Macarty@usda.gov

❖ MINNESOTA

Dr. Michael L. Stine 251 Starkey Street Bolander Bldg., Suite 229 St. Paul, MN 55107 (651) 290-3691 Fax (651) 228-0654 E-mail: Michael.L.Stine@usda.gov

❖ MISSISSIPPI

Dr. Charles P. Nettles 345 Keyway Street Flowood, MS 39232 (601) 965-4307 Fax (601) 965-5535 E-mail: Charles.Nettles@usda.gov

❖ MISSOURI

Dr. Robert L. Fischer P.O. Box 104418 Jefferson City, MO 65110-4418 (573) 636-3116 Fax (573) 636-4384 E-mail: Robert.L.Fischer@usda.gov

❖ MONTANA

Dr. Paul Sciglibaglio 208 North Montana Ave., Suite 101 Helena, MT 59601-3837 (406) 449-2220 Fax (406) 449-5439 E-mail: Paul.Sciglibaglio@usda.gov

❖ NEBRASKA

Dr. Kathleen Akin P.O. Box 81866 Lincoln, NE 68501 (402) 434-2300 Fax (402) 434-2330 E-mail: Kathleen.J.Akin@usda.gov

❖ NEVADA

10365 Old Placerville Road Suite 210 Sacramento, CA 95827-2518 Administration (916) 854-3950 Fax (916) 363-3919 E-mail: VSCA@usda.gov

❖ NEW JERSEY

Dr. Jonathan Zack
Mercer Corporate Park
320 Corporate Blvd.
Robbinsville, NJ 08691-1598
(609) 259-8387
Face (609) 259-2477

E-mail: Jonathan.T.Zack@usda.gov

❖ NEW MEXICO

Dr. Michael T. Greenlee 6200 Jefferson Street, NE, Suite 117 Albuquerque, NM 87109 (505) 761-3160 Fax (505) 761-3176

E-mail: Michael.T.Greenlee@usda.gov

❖ NEW YORK

Dr. Roxanne Mullaney 500 New Karner Road 2nd Floor Albany, NY 12205 (518) 869-9007 Fax (518) 869-6135 E-mail: Roxanne.C.Mullaney@usda.gov

❖ NORTH CAROLINA

Dr. Eric S. Coleman 930 Main Campus Drive, Suite 200 Raleigh, NC 27606 (919) 855-7700 Fax (919) 855-7720 E-mail: Eric.S.Coleman@usda.gov

❖ NORTH DAKOTA

Dr. Larry A. Schuler 3509 Miriam Ave., Suite B Bismarck, ND 58501 (701) 250-4210 Fax (701) 250-4471 E-mail: Larry.A.Schuler@usda.gov

♦ OHIO

Dr. Susan Skorupski 12927 Stonecreek Drive Pickerington, OH 43147 (614) 469-5602 Fax (614) 866-1086 E-mail: Susan.Skorupski@usda.gov

❖ OKLAHOMA

Dr. Burke L. Healey 4020 North Lincoln Blvd., Suite 101 Oklahoma City, OK 73105 (405) 427-9413 Fax (405) 427-9451 E-mail: Burke.L.Healey@aphis.usda.gov

❖ OREGON

Dr. Don Herriot 530 Center St., NE, Suite 335 Salem, OR 97301 (503) 399-5871 Fax (503) 399-5607 E-mail: Don.E.Herriott@usda.gov

❖ PENNSYLVANIA

Dr. Rosemary Sifford, Acting, AVIC 2301 N. Cameron St., Rm. 412 Harrisburg, PA 17110 (717) 782-3442 Fax (717) 782-4098 E-mail: Rosemary.Sifford@usda.gov

❖ PUERTO RICO

Dr. Miguel A. Borri-Diaz IBM Building 654 Munoz Rivera Avenue, Suite 700 Hato Rey, PR 00918 (787) 766-6050 Fax (787) 766-5159 E-mail: Miguel.A.Borri-Diaz@usda.gov

❖ SOUTH CAROLINA

Dr. Delorias Lenard 9600 Two Notch Road, Suite 10 Columbia, SC 29229 (803) 788-1919 Fax (803) 788-2102 E-mail: Delorias.M.Lenard@usda.gov

❖ SOUTH DAKOTA

Dr. Lynn. A. Tesar 314 S. Henry, Suite 100 Pierre, SD 57501-0640 (605) 224-6186 Fax (605) 224-8451 E-mail: Lynn.A.Tesar@usda.gov

❖ TENNESSEE

Dr. Allen M. Knowles P.O. Box 110950 Nashville, TN 37222 (615) 781-5310 Fax (615) 781-5309 E-mail: Allen.M.Knowles@usda.gov

❖ TEXAS

Dr. Paul O. Ugstad Thornberry Bldg., Rm. 220 903 San Jacinto Blvd. Austin, TX 78701 (512) 916-5551 Fax (512) 916-5197 E-mail: VSTX@aphis.usda.gov

U.S. VIRGIN ISLANDS

Dr. Miguel A. Borri-Diaz IBM Building 654 Munoz Rivera Avenue, Suite 700 Hato Rey, PR 00918 (787) 766-6050 Fax (787) 766-5159 E-mail: Miguel.A.Borri-Diaz@usda.gov

◆ UTAH

Dr. Robert A. DeCarolis 176 N. 2200 West, Suite 230 Airport Park, Bldg. #4 Salt Lake City, UT 84116 (801) 524-5010 Fax (801) 524-6898 E-mail: VSUT@usda.gov

VIRGINIA

Dr. Terry L. Taylor Federal Building 400 North 8th Street, Room 726 PO Box 10068 Richmond, VA 23240 (804) 343-2560 Fax (804) 771-2030 E-mail: Terry.L.Taylor@usda.gov

❖ WASHINGTON

Dr. Gary L. Brickler 2604 12th Court, SW, Suite B Olympia, WA 98502 (360) 753-9430 Fax (360) 753-9585 E-mail: Gary.L.Brickler@usda.gov

❖ WEST VIRGINIA

Dr. Susan Skorupski 12927 Stonecreek Drive Pickerington, OH 43147 (614) 469-5602 Fax (614) 866-1086 E-mail: Susan.Skorupski@usda.gov

❖ WISCONSIN

Dr. Linn Wilbur 6510 Schroeder Road, Suite 2 Madison, WI 53711 (608) 270-4000 Fax (608) 270-4001 E-mail: Linn.A.Wilbur@usda.gov

WYOMING

Dr. Bret A. Combs 5353 Yellowstone Road, Room 209 Cheyenne, WY 82009 (307) 772-2186 Fax (307) 772-2592 E-mail: Bret.A.Combs@usda.gov

APPENDIX 4. Contact List for State and Territorial Public Health Epidemiologists

http://www.cste.org/members/state_and_territorial_epi.asp
State Public Health Department websites: http://www.cdc.gov/doc.do/id/0900f3ec80226c7a/

State	State Epidemiologist	Email address	Phone
Alabama	John Lofgren	jlofgren@adph.state.al.us	334-206-5940
Alaska	Jay Butler	jay_butler@health.state.ak.us	907-269-8000
American Samoa	Joseph Roth	asepi@ekit.com	684-699-4983
Arizona	David Engelthaler	engeltd@azdhs.gov	602-364-3297
Arkansas	Frank Wilson	fjwilson@healthyarkansas.com	501-280-4172
California	Gilberto Chavez	gchavez1@dhs.ca.gov	916-440-7434
Colorado	Ned Calonge	ned.calonge@state.co.us	303-692-2662
Connecticut	James Hadler	james.hadler@po.state.ct.us	860-509-7995
Delaware	Paula Eggers	paula.eggers@state.de.us	302-744-4764
Florida	John Middaugh	john_middaugh@doh.state.fl.us	850-877-9408
Georgia	Susan Lance	selance@dhr.state.ga.us	404-657-2617
Guam	Robert Haddock	robhad@yahoo.com	671-735-7299
Hawaii	Paul Effler	pveffler@mail.health.state.hi.us	808-587-6843
Idaho	Christine Hahn	hahnc@idhw.state.id.us	208-334-5939
Illinois	Mark Dworkin	mdworkin@idph.state.il.us	312-814-4846
Indiana	Robert Teclaw	rteclaw@isdh.in.gov	317-233-7807
lowa	Patricia Quinlisk	pquinlis@idph.state.ia.us	515-281-4941
Kansas	Gail Hansen	ghansen@kdhe.state.ks.us	785-296-1127
Kentucky	Kraig Humbaugh	kraig.humbaugh@ky.gov	502-564-7243
Louisiana	Raoult Ratard	rratard@dhh.la.gov	504-458-5428
Maine	Kathleen Gensheimer	Kathleen.F.Gensheimer@maine.gov	207-287-5183
Maryland	David Blythe	dblythe@dhmh.state.md.us	410-767-6685
Massachusetts	Alfred DeMaria	Alfred.Demaria@state.ma.us	617-983-6550
Michigan	Corinne Miller	MillerCori@michigan.gov	517-335-8900
Minnesota	Harry F. Hull	harry.hull@state.mn.us	651-201-5414
Mississippi	Kevin M McNeill	mmcneill@msdh.state.ms.us	601-576-7725
Missouri	Bao-Ping Zhu	zhub@dhss.mo.gov	573-751-6128
Montana	Todd Damrow	tdamrow@mt.gov	406-444-3986
Nebraska	Tom Safranek	tom.safranek@hhss.ne.gov	402-471-0550
Nevada	Ihsan Azzam	iazzam@nvhd.state.nv.us	775-684-5946
New Hampshire	Jose T. Montero	jmontero@dhhs.state.nh.us	603-271-5325
New Jersey	Eddy Bresnitz	eddy.bresnitz@doh.state.nj.us	609-588-7463
New Mexico	C. Mack Sewell	mack.sewell@state.nm.us	505-476-3568
New York	Perry Smith	pfs01@health.state.ny.us	518-474-1055
New York City	Marcelle Layton	mlayton@health.nyc.gov	212-788-4193
North Carolina	Jeffrey Engel	jeffrey.engel@ncmail.net	919-715-7394
North Dakota	Kirby Kruger	kkruger@state.nd.us	701-328-4549
Northern Mariana Islands (Saipan)	James U Hosfschneider	chcsc@vzpacifica.net	670-234-8950
Ohio	Forrest W. Smith	fsmith@gw.odh.state.oh.us	614-752-8454
Oklahoma	Brett Cauthen	BCauthen@health.ok.gov	405-271-4060
Oregon	Melvin Kohn	melvin.a.kohn@state.or.us	503-731-4023
Pennsylvania	Veronica Urdaneta	vurdaneta@state.pa.us	717-787-3350
Puerto Rico	Enid Garcia	ejgarcia@salud.gov.pr	787-274-7697
Rhode Island	Utpala Bandy	utpalab@doh.state.ri.us	401-222-2577
South Carolina	James J. Gibson	gibsonjj@dhec.sc.gov	803-898-0861
South Dakota	Lon Kightlinger	lon.kightlinger@state.sd.us	605-773-3737
Tennessee	Allen Craig	allen.craig@state.tn.us	615-741-7247
Texas	Jeff Taylor	jeff.taylor@dshs.state.tx.us	512-458-7676
Utah	Robert Rolfs	rrolfs@utah.gov	801-538-6386
Vermont	Cortland Lohff	clohff@vdh.state.vt.us	802-863-7240
Virgin Islands	Darlene Carty	commissioner@usvi-doh.org	340-774-0117

Virginia	Carl Armstrong	carl.armstrong@vdh.virginia.gov	804-864-7905
Washington	Jo Hofmann	jo.hofmann@doh.wa.gov	206-418-5510
Washington DC	John O. Davies- Cole	john.davies-cole@dc.gov	202-442-9138
West Virginia	Loretta Haddy	lorettahaddy@wvdhhr.org	304-558-5358
Wisconsin	Jeffrey Davis	davisjp@dhfs.state.wi.us	608-267-9006
Wisconsin	Henry Anderson	anderha@dhfs.state.wi.us	608-266-1253
Wyoming	Tracy D. Murphy	tmurph@state.wy.us	307-777-7716

Sample HPAI Contact Summary Form

Contact	Name	Phone	E-mail	Contact Dates
WASO Contact				
Region Contact				
Other NPS Units				
State Wildlife Agency				
USFWS				
USGS				
Diagnostic Laboratory				
State Veterinarian				
USDA - AVIC				
State Pubic Health				
SHPO				
Tribes				
Other Federal Agencies				
State Partners				
Local Partners				
News Media				

APPENDIX 6. HPAI Information for Park Employees and Visitors

Note: Material in **bold** should be substituted for material in parentheses if HPAI is present in North America.

The Asian strain of highly pathogenic avian influenza (HPAI) subtype H5N1, or bird flu, is primarily a disease of domestic poultry that may also affect wild birds and humans. (HPAI has not yet been found in North America or its territories, and strict measures are being taken to keep it out of the country and to monitor migratory birds arriving from affected areas of the world.) HPAI has recently been discovered in (specific places in North America or its territories), and measures are being taken by appropriate authorities to contain it in order to prevent the outbreak from spreading.

Wild birds, particularly waterfowl and shorebirds, commonly carry low pathogenicity avian influenza viruses without harm. It is no surprise when these low pathogenicity avian influenza viruses are detected in healthy wild birds. However, the Asian H5N1 HPAI virus has mutated and adapted to cause illness and death in domestic and wild birds, as well as a limited number of mammals, including humans. Mortality from the virus has been detected in more than eighty wild bird species worldwide. Over 200 million domestic birds in the affected countries have died or been culled in attempts to control the disease.

The virus is spread among birds in fecal droppings, saliva, and nasal discharges. The virus is quite easily inactivated by disinfectants but can survive for long periods (a month or more) in cold water. HPAI has been detected in some apparently healthy wild birds. The role of migratory birds in spread of the disease over long distances has been speculated; however, other means of (introduction to the U.S.) **spread**, such as through illegal importation of infected birds or bird products or by contaminated items, is also a concern. The impact of HPAI on wild bird populations is unknown. However, what is clear is that HPAI poses a significant economic threat to domestic poultry and fowl operations as well as to human health.

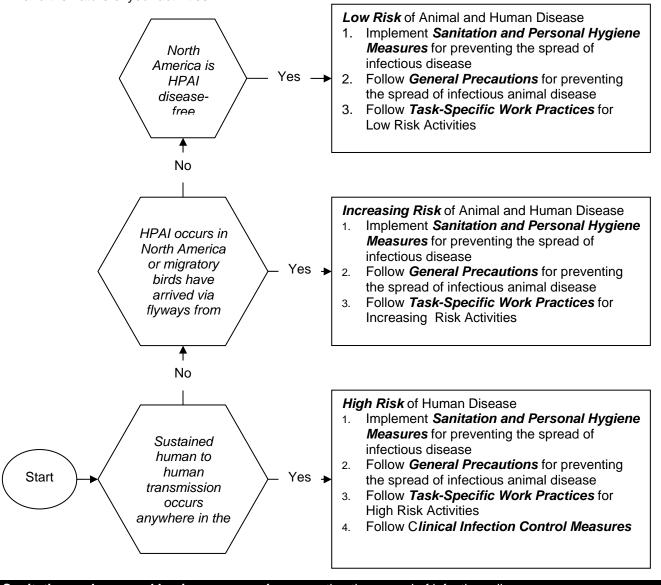
The National Park Service, in cooperation with other agencies, has developed a preparedness and communication plan, and a response plan to assist park managers if HPAI occurs in or near a park unit. Although culling domestic birds to contain the spread of HPAI is considered an acceptable agriculture practice, culling of migratory birds is likely ineffective in disease control and would have unknown and potentially significant ecological consequences. Culling migratory birds is not a recommended HPAI management action according to the Food and Agriculture Organization of the United Nations (FAO) or World Health Organization (WHO), the two leading international health authorities.

Visitors can help ensure the safety and health of the National Park System's wildlife resources by enjoying wildlife from a distance. Sick or dead birds should not be approached but should be reported to park staff.

More detailed information is available to employees at http://www.nps.gov/public_health/zed/ai/ai.htm. More detailed information is available at park visitor centers and changes in park operations due to HPAI will be posted on the Internet at www.nps.gov/.

APPENDIX 7. Protecting Employees and Visitors Against Exposure to HPAI H5N1.

Our protective strategy is to minimize exposure to virus through strict adherence to sanitation and personal hygiene practices and to create barriers that will isolate us from the source of virus. What specific personal protective ensemble should be worn and what work practices should be followed will depend on circumstances and the nature of your activities.



1. Sanitation and personal hygiene measure for preventing the spread of infectious disease:

1. All employees should practice <u>sanitation and personal hygiene measures</u> to lessen the spread of infectious disease. These measures include proper hand washing, cleaning and sanitizing our tools and work areas, and cough etiquette.

Personal Hygiene and Hand Washing.

All employees should be educated about the importance of hand washing in controlling disease transmission. Hands should be washed for 10-15 seconds after contact with contaminated surfaces, after sneezing, using the bathroom, handling garbage, contact with wildlife, soils and similar activities, and before preparing or eating food, smoking, drinking, applying cosmetics, lip balms, or lotions. The idea here is to disrupt the direct

connection between a source of contamination and your vulnerable mucous membranes (eyes, nose, or mouth).

Proper hand washing means:

- First wet your hands and apply liquid or clean bar soap. Place the bar soap on a rack and allow it to drain.
- Next rub your hands vigorously together and scrub all surfaces.
- Continue for 10 15 seconds. It is the soap combined with the scrubbing action that helps dislodge and remove germs.
- Rinse well and dry your hands.

Alcohol sanitizing hand rubs or sanitizing cloths may be used as a temporary solution when hand washing facilities are not available. Portable field hand washing facilities are easily rigged and transported.

Always wash your hands after removing protective gloves.

Cleaning and Sanitizing.

Keep tools and work areas free of virus contamination. Surfaces should be cleaned with detergent and water and then sanitized.

Useful sanitizing solutions include:

- a. 1% solution of household bleach (5.25% sodium hypochlorite stock solution) for hard, non-porous surfaces. Use 1.25 oz or about 8 teaspoons regular household bleach in one gallon of water.
 Note: Bleach is corrosive to metal surfaces and if used should be rinsed.
- b. 5% solution of household bleach (5.25% sodium hypochlorite stock solution) for porous surfaces. Use 6.5 oz regular household bleach in one gallon of water. Note: Bleach is corrosive to metal surfaces and if used should be rinsed.
- c. 5% hospital-grade Lysol®
- d. other EPA-approved disinfectants

Cough and Sneeze Etiquette.

This measure will become critically important if HPAI develops sustained human to human transmission through droplet transmission. Cough etiquette procedures should be practiced to limit the spread of colds and seasonal influenza and to create good hygiene habits.

- > Cover your mouth and nose with a tissue when you cough or sneeze, or cough or sneeze into your upper sleeve, not you hands. This limits the dispersal of infectious droplets in the air.
- > Put the used tissue in the waste basket
- > Clean your hands with soap and water or with an alcohol-based hand cleaner. This will decrease the spread of germs from hands and surfaces.

2. *General precautions* for preventing the spread of infectious animal diseases:

Whenever employees handle animals or work around them or become intimate with their habitat they should follow these <u>General Precautions</u> for preventing the spread of infectious animal diseases:

- > Do not eat, drink or smoke, or any other activity which puts your hands in or near your eyes, nose or mouth while handling animals and until you can wash your hands.
- > Avoid unnecessary contact with animals, animal tissue, and contaminated materials.
- > Provide barriers to exposure such as gloves, goggles, or aprons. Specific recommendations for barriers are provided in section 3, below.
- Wash hands after contact with animals or contaminated surfaces.
- Obtain standard vaccinations, including vaccination for seasonal influenza.

The strategy of avoidance, spatial isolation, barriers, and hygiene also applies to park visitors, the public, and employees that do not (or should not) have direct contact with wildlife. For this group precautions should be emphasized in this way:

- > Observe wildlife, including wild birds, from a distance. This protects you from the possible exposure to pathogens and minimizes disturbance to the animal.
- Avoid touching wildlife. If there is contact with wildlife, do not rub your eyes, eat, drink, or smoke before washing your hands with soap and water.
- > **Do not pick up diseased of dead wildlife.** If a sick or dead animal is found, contact the park wildlife resources manager or a park ranger.

3. Task-Specific Work Practices

Some of activities will put workers in direct contact with wildlife. When this occurs you must follow protective measure geared specifically to your task and the exposure risk it creates.

Low Risk Activities. HPAI is not known to occur in North America.

While absence of HPAI in North America suggests a low risk, the following recommendations (based on USGS bulletin at http://www.nwhc.usgs.gov/publications/wildlife_health_bulletins/WHB_05_03.jsp) should be followed for use of personal protective clothing which provides barriers and isolates the worker from possible sources of disease causing organisms in general and safe work practices which emphasize hygiene and sanitation.

If I am a	and my activities require me to	I should wear this Personal Protective Ensemble (PPE)	and follow these Safe Work Practices
Hunter or Subsistence User	handle and prepare game	 Rubber, pvc, nitrile, or latex gloves*. Reusable gloves must be disinfected after use. Goggles or a face shield is recommended while processing game. 	 Do not handle or eat sick game. Wash hands after handling animals Thoroughly clean and disinfect knives, equipment, work surfaces and PPE that come in contact with game. Cook game well done or to an internal temperature of at least 160° F).
Biologist or Ranger	handle apparently healthy wild birds	Rubber, pvc, nitrile, or latex gloves.	 Work in well-ventilated areas if working indoors. Disinfect work surfaces and equipment between sites and when tasks are complete. Wash hands after handling animals
Biologist or Ranger	handle sick or dead birds or tissue associated with an unusual mortality event	 Rubber, pvc, nitrile, or latex gloves. Goggles NIOSH approved particulate respirator, N95 or better. Coveralls, Rubber boots or boot covers 	 Work in well-ventilated areas if working indoors. Disinfect work surfaces and equipment between sites and when tasks are complete. Properly dispose of potentially infectious material including carcasses. Wash hands after handling animals

^{*}Caution: For some workers, contact with latex can result in allergic reactions.

<u>Increasing Risk Activities</u>. HPAI occurs in North America or migratory birds have arrived via flyways from affected areas or work with wild birds in areas where HPAI has been detected.

Once HPAI occurs in North America or migratory birds have arrived via flyways from affected areas or you work with wild birds in areas where HPAI has been detected, your risk of exposure will increase and consequently, you must increase your protections

If I am a	and my activities require me to	I should wear this Personal Protective Ensemble (PPE)	and follow these Safe Work Practices
Hunter or Subsistence User	handle and prepare game	 Rubber, pvc, nitrile, or latex* gloves. Reusable gloves must be disinfected after use. Goggles or a face shield is recommended while processing game. 	 Do not handle or eat sick game. Wash hands after handling animals Thoroughly clean and disinfect knives, equipment, work surfaces and PPE that come in contact with game. Cook game well done or to an internal temperature of at least 160° F).
Biologist or Ranger	handle apparently healthy wild birds	Rubber, pvc, nitrile, or latex gloves.	 Work outdoors or in well-ventilated areas if working indoors. Disinfect work surfaces and equipment between sites and when tasks are complete. wash hands after handling animals
Biologist or Ranger	handle sick or dead birds or tissue associated with an unusual mortality event	 Rubber, pvc, nitrile, or latex gloves. Goggles NIOSH approved particulate respirator, N95 or better. Coveralls, Rubber boots or boot covers 	 Work outdoors or in well-ventilated areas if working indoors. Disinfect work surfaces and equipment between sites and when tasks are complete. Properly dispose of potentially infectious tissues and carcasses. Wash hands after handling animals obtain vaccination for seasonal influenza Monitor your health for clinical signs of influenza infection during and for one week after your last exposure to potentially HPAI virus-infected or exposed birds. Contact your healthcare provider if you develop fever, flu-like symptoms or conjunctivitis and inform them prior to arrival that you have potentially been exposed to HPAI.
Biologist, Public Health Officer, or other employee working with agricultural, public health or similar authority	participate in animal disease control operations	 Rubber, pvc, nitrile, or latex gloves. Goggles NIOSH approved particulate respirator, N95 or better Coveralls Rubber boots or boot covers 	 Work outdoors or in well-ventilated areas if working indoors. Disinfect work surfaces and equipment between sites and when tasks are complete. Properly dispose of potentially infectious tissues and carcasses. Wash hands after handling animals Obtain vaccination for seasonal influenza. Receive an influenza antiviral drug daily for the duration of time during which direct contact with infected poultry or contaminated surfaces occurs. Monitor your health for clinical signs of influenza infection during and for one week after your last exposure to potentially HPAI virus-infected or exposed birds. Contact your healthcare provider if you develop fever, flu-like symptoms or conjunctivitis and inform them prior to arrival that you have potentially been exposed to HPAI.

*Caution: For some workers, contact with latex can result in allergic reactions.

Guidelines based on USGS Wildlife Health Bulletin at http://www.nwhc.usgs.gov/publications/wildlife_health_bulletins/WHB_05_03.jsp.

You should note that once your activities place you at risk of exposure to HPAI, stringent barrier protections and strict adherence to hygiene and sanitation practices is required. For workers that are involved in handling dead or ill birds while investigating a mortality event where HPAI occurs, as well as for employees that may be directly involved in animal disease control operations such as culling domestic flocks, there are additional requirements for health care and health care monitoring. For these employees, daily antiviral medications are indicated. In addition, these employees should self monitor for symptoms of influenza infection for one week after their last exposure to potentially HPAI-infected birds. If symptoms are detected, employees should immediately contact their healthcare provider.

Special precautions are required for the laboratory personnel that will process wildlife samples. Their work will generally be conducted under Biosafety Level 3+ laboratory conditions.

High Risk Activities. Sustained human to human transmission of HPAI occurs anywhere in the world. If sustained human to human transition occurs, our strategy of maintaining barriers and isolating ourselves from sources of infection and decreasing exposure potential through sanitation and hygiene will continue, but with emphasis on human to human rather than animal to human contact. Specific PPE and work practices for employees at high risk, such as emergency service providers, must be followed.

·	-	<u> </u>	
If I am a	and	I should wear this Personal Protective Ensemble (PPE)	and follow these Safe Work Practices
Emergency Services Provider or Law Enforcement Ranger	Have close contact with symptomatic and asymptomatic public suspected of HPAI infection	 NIOSH approved particulate respirator, N95 or better Use gloves and gown for all patient contact. Goggles of face shields 	 During periods of increased respiratory infection activity in the community offer masks to persons who are coughing. When space permits, encourage coughing persons to sit at least three feet away from others.
Emergency Medical Services Provider, medical clinician, or Emergency Services Provider	Attend to or transport patients who present with fever and respiratory symptoms	 NIOSH approved particulate respirator, N95 or better Use gloves and gown for all patient contact. Goggles of face shields Use dedicated equipment such as stethoscopes, disposable blood pressure cuffs, disposable thermometers, etc. 	 Manage patients according to recommendations for Respiratory Hygiene and Cough Etiquette (http://www.cdc.gov/flu/professi onals/infectioncontrol/resphygie ne.htm) and question regarding their recent travel history. Patients with a history of travel within 10 days to a country with avian influenza activity and are hospitalized with a severe febrile respiratory illness, or are otherwise under evaluation for avian influenza, should be managed using isolation precautions. Practice Standard Precautions. Pay careful attention to hand hygiene before and after all patient contact or contact with items potentially contaminated with respiratory secretions. Practice Droplet, Contact and Airborne Precautions.

4. Clinical Infection Control Measures

Standard Precautions. Use Standard Precautions, or the equivalent, for the care of all patients. A detailed discussion of these precautions can be found at http://www.cdc.gov/ncidod/dhqp/gl isolation standard.html. These precautions include:

- Hand washing
- Use of personal protective equipment including gloves, respirators, eye and face protection, and splash protection
- Patient care equipment
- Environmental control
- Laundry
- Specific infection control measures
- Patient placement

Droplet Precautions and **Airborne Precautions**

Droplet transmission involves contact of the conjunctivae or the mucous membranes of the nose or mouth of a susceptible person with large-particle droplets (larger than 5 µm in size). Droplets are generated from the source person primarily during coughing, sneezing, or talking and during the performance of certain procedures such as suctioning and bronchoscopy. Transmission via large-particle droplets requires close contact between source and recipient persons, because droplets do not remain suspended in the air and generally travel only short distances, usually 3 ft or less, through the air. Because droplets do not remain suspended in the air, special air handling and ventilation are not required to prevent droplet transmission. Droplet Precautions apply to any patient known or suspected to be infected with epidemiologically important pathogens that can be transmitted by infectious droplets. A detailed discussion of these precautions can be found at http://www.cdc.gov/ncidod/dhqp/gl_isolation_droplet.html.

Airborne transmission occurs by dissemination of either airborne droplet nuclei (small-particle residue [5 µm or smaller in size] of evaporated droplets that may remain suspended in the air for long periods of time) or dust particles containing the infectious agent. Microorganisms carried in this manner can be dispersed widely by air currents and may become inhaled by or deposited on a susceptible host within the same room or over a longer distance from the source patient, depending on environmental factors; therefore, special air handling and ventilation are required to prevent airborne transmission. A detailed discussion of these precautions can be found at http://www.cdc.gov/ncidod/dhqp/gl_isolation_airborne.html. Droplet and airborne precautions include:

- Patient placement and masking
- Use of respirators
- Patient transport

Contact Precautions

Direct-contact transmission involves skin-to-skin contact and physical transfer of virus to a susceptible host from an infected person. Indirect-contact transmission involves contact of a susceptible host with a contaminated intermediate object, usually inanimate, in the patient's environment. A detailed discussion of these precautions can be found at http://www.cdc.gov/ncidod/dhqp/gl_isolation_contact.html. These precautions include:

• Patient placement

- Use of gloves and hand washing
- Gowns
- Patient transport
- Patient-care equipment

Surveillance and Monitoring of Workers

Instruct workers to be vigilant for the development of fever, respiratory symptoms, and/or conjunctivitis (i.e., eye infections) for 1 week after last exposure to avian influenza-infected or exposed birds or to potentially avian influenza-contaminated environmental surfaces. Individuals who become ill should seek medical care and, prior to arrival, notify their health care provider that they may have been exposed to avian influenza. In addition, employees should notify their health and safety representative.

With the exception of visiting a health care provider, individuals who become ill should be advised to stay home until 24 hours after resolution of fever, unless an alternative diagnosis is established or diagnostic test results indicate the patient is not infected with influenza A virus. While at home, ill persons should practice good respiratory and hand hygiene to lower the risk of transmission of virus to others. For more information, visit CDC's "Cover Your Cough" website at http://www.cdc.gov/flu/protect/covercough.htm.

APPENDIX 8. Advice for International Travelers

If international travel is planned, or if hosting volunteers, researchers or other park staff from HPAI-affected areas, the following precautions should be taken to help protect park resources and human health. Check with the NPS Office of International Affairs or the NPS Public Health Program if more information is needed.

Outbreak Notice

Human Infection with Avian Influenza A (H5N1) Virus

This notice initially released: September 23, 2005

Avian influenza A (H5N1) viruses usually affect wild birds but have infected and caused serious disease among poultry, such as chickens. Human infections with H5N1 viruses are rare, but have also occurred in several countries since 2003. For a current list of countries reporting outbreaks of H5N1 infection among poultry and other birds and a list of countries reporting laboratory-confirmed human infections with H5N1 viruses, see the Centers for Disease Control and Prevention (CDC) website, http://www.cdc.gov/flu/avian/outbreaks/current.htm.

Situation updates and cumulative reports can also be found on the World Health Organization (WHO) website at http://www.who.int/csr/disease/avian_influenza/en/.

Most cases of H5N1 influenza in humans are thought to have occurred from direct contact with infected poultry in affected countries. Contact with sick or dead poultry as well as with poultry that have no apparent symptoms should be avoided. Contact with surfaces that may have been contaminated by poultry feces or secretions should also be avoided. Transmission of H5N1 viruses to two persons through consumption of uncooked duck blood may also have occurred in Vietnam in 2005. Uncooked poultry or poultry products, including blood, should not be consumed.

CDC remains in communication with WHO and continues to closely monitor the H5N1 situation in countries reporting human cases and outbreaks among birds.

The public health threat of a pandemic arising from novel influenza subtypes such as influenza A (H5N1) will be greatly increased if the virus gains the ability to spread from one human to another. Such transmission has not yet been observed. However, a few cases of limited person-to-person spread of H5N1 viruses have been reported, with no instances of transmission continuing beyond one person. For example, one instance of probable person-to-person transmission associated with close contact between an ill child and her mother is thought to have occurred in Thailand in September 2004.

H5N1 infections in humans can cause serious disease and death. A vaccine to protect humans against influenza A (H5N1) is not yet available, but a candidate vaccine is undergoing human clinical trials in the United States. The H5N1 viruses currently infecting birds and some humans are resistant to amantadine and rimantadine, two antiviral medications commonly used to treat influenza. Most of the H5N1 viruses tested have been susceptible to the antiviral medications oseltamivir (Tamiflu®) and zanamivir (Relenza®), but resistance has been reported. The effectiveness of these drugs when used for treatment of H5N1 virus infection is unknown. For more information about influenza antiviral drugs, see http://www.cdc.gov/flu/avian/gen-info/avian-flu-humans.htm#antiviral.

CDC has not recommended that the general public avoid travel to any of the countries affected by H5N1. Persons visiting areas with reports of outbreaks of H5N1 among poultry or of human H5N1 cases can reduce their risk of infection by observing the following measures:

Before any international travel to an area affected by H5N1 avian influenza Visit CDC's Travelers' Health website at http://www.cdc.gov/travel to educate yourself and others who may be traveling with you about any disease risks and CDC health recommendations for international travel in areas you plan to visit. For other information about avian influenza, see CDC's Avian Influenza website: http://www.cdc.gov/flu/avian/index.htm.

• Be sure you are up to date with all your routine vaccinations, and see your doctor or health-care provider, ideally 4–6 weeks before travel, to get any additional vaccination medications or information you may need.

- Assemble a travel health kit containing basic first aid and medical supplies. Be sure to include a thermometer and
 alcohol-based hand gel for hand hygiene. See the <u>Travelers Health Kit</u> page in *Health Information for International Travel* for other suggested items.
- Identify in-country health-care resources in advance of your trip.
- Check your health insurance plan or get additional insurance that covers medical evacuation in case you become
 sick. Information about medical evacuation services is provided on the U.S. Department of State web page
 Medical Information for Americans Traveling Abroad, at <a href="http://travel.state.gov/travel/tips/health/health/health/health/health/health/health/health/health/health/health/health/health/health/health/health/health/health/health/health/health/health/health/health/health/health/health/health/health/health/health/health/health/health/health/health/health/health/health/health/health/health/health/health/health/health/health/health/health/health/health/health/health/health/health/health/health/health/health/health/health/health/health/health/health/health/health/health/health/health/health/health/health/health/health/health/health/health/health/health/health/health/health/health/health/health/health/health/health/health/health/health/health/health/health/health/health/health/health/health/health/health/health/health/health/health/health/health/health/health/health/health/health/health/health/health/health/health/health/health/health/health/health/health/health/health/health/health/health/health/health/health/health/health/health/health/health/health/health/health/health/health/health/health/health/health/health/health/health/health/health/health/health/health/health/health/health/health/health/health/health/health/health/health/health/health/health/health/health/health/health/health/health/health/health/health/health/health/health/health/health/health/health/health/health/health/health/health/health/health/health/health/health/health/health/health/health/health/health/health/health/health/health/health/health/health/health/health/health/health/health/health/health/health/health/health/health/health/health/health/health/health/health/health/health/health/health/health/health/health/health/health/health/health/health/health/health/health/health/health/health/health/health/health/health/he

During travel to an affected area

- Avoid all direct contact with poultry, including touching well-appearing, sick, or dead chickens and ducks. Avoid
 places such as poultry farms and bird markets where live poultry are raised or kept, and avoid handling surfaces
 contaminated with poultry feces or secretions.
- As with other infectious illnesses, one of the most important preventive practices is careful and frequent
 handwashing. Cleaning your hands often with soap and water removes potentially infectious material from your
 skin and helps prevent disease transmission. Waterless alcohol-based hand gels may be used when soap is not
 available and hands are not visibly soiled.
- All foods from poultry, including eggs and poultry blood should be cooked thoroughly. Egg yolks should not be runny or liquid. Because influenza viruses are destroyed by heat, the cooking temperature for poultry meat should be 74°C (165°F)
- If you become sick with symptoms such as a fever accompanied by a cough, sore throat, or difficulty breathing or if you develop any illness that requires prompt medical attention, a U.S. consular officer can assist you in locating medical services and informing your family or friends. Inform your health-care provider of any possible exposures to avian influenza. See Seeking Health Care Abroad in Health Information for International Travel for more information about what to do if you become ill while abroad. You should defer further travel until you are free of symptoms, unless traveling locally for medical care.

Note: Some countries have instituted health monitoring techniques, such as temperature screenings, at ports of entry of travelers arriving from areas affected by avian influenza. Please consult the Embassy of your travel destination country if you have any questions.

After your return

- Monitor your health for 10 days.
- If you become ill with a fever plus a cough, sore throat, or trouble breathing during this 10-day period, consult a health-care provider. Before you visit a health-care setting, tell the provider the following: 1) your symptoms, 2) where you traveled, and 3) if you have had direct contact with poultry or close contact with a severely ill person. This way, he or she can be aware that you have traveled to an area reporting avian influenza.
- Do not travel while ill, unless you are seeking medical care. Limiting contact with others as much as possible can help prevent the spread of an infectious illness.

For more information about H5N1 infections in humans, visit the World Health Organization avian influenza website at http://www.who.int/csr/disease/avian_influenza/en/ and the CDC Avian Influenza site, http://www.cdc.gov/flu/avian/index.htm.

For information about CDC recommendations for enhanced surveillance, diagnostic evaluation, and infection control precautions for H5N1, see http://www.cdc.gov/flu/avian/professional/updates.htm.

Date: April 4, 2006

Content Source: National Center for Infectious Diseases, Division of Global Migration and Quarantine

Describe the level of media attention and political interest:

APPENDIX 9.

HIGHLY PATHOGENIC	Park Name/Region/State:	Prepared by (Name and Title):	Date and Time Prepared
AVIAN INFLUENZA			
SITUATION ANALYSIS			

Geographic Factors					
Describe the location of the source (attach	map)	Give GPS or other coordinates			
Describe the USDA-defined Surveillance Z	one (attach	Describe the USDA-defined Control Area (attach			
map)	one (attaon	map)			
-17		-17			
List the facilities on the posterior results in	tle e	List the facilities on the constitution results in the			
List the facilities or transportation routes in Surveillance Zone:	tne	List the facilities or transportation routes in the Control Area:			
Surveillance Zone.		Control Area.			
Describe the topography of the zones:		List accessibility problems:			
Landownership/Land Use Issues:		History of HPAI in the geographic area:			
·					
Human Factors					
Describe known hazards or other safety co	nsiderations:	_			
December whether mazar as or earler saisty so					
Describe visitor and/or public uses that may be affected in or near a park:					
What restrictions are in place:	Dotaile of restr	intiona			
What restrictions are in place: Details of restrictions are in place:		ICHOUS.			
☐ Travel restrictions					
☐ Decontamination requirements					
Describe the actual or potential socio-economic effects:					

Describe the likelihood of protest actions:

Resource Factors				
What is at risk (see Vulnerability Assessment): Unique bird species Other birds T+E species Poultry/domestic fowl Unique plant communities Cultural resources Feral populations Other		edness an	s (see Vulnerability Assessm d Response Plan):	ent in the HPAI
Describe other natural resource is				
Describe other cultural resource issues or considerations:				
Incident Management Factors How many people are likely to be involved?	What size is the i area?	incident	Are air operations likely to be involved?	Are other incidents occurring in the area?
Describe potential safety consider	ations:		<u> </u>	
Describe potential safety considerations.				
Describe policy issues and considerations:				
Describe likely logistical problems:				
Describe the current and forecast weather and its projected effect on the situation:				
What is the availability of resources? Summarize the overall situation in the country:				country:
□ Good □ Fair – other incidents are occurring □ Poor – competition for resources is strong				

APPENDIX 10. Surveillance for Highly Pathogenic Avian Influenza Subtype H5N1

Five strategies for collecting monitoring and surveillance data on Asian H5N1 virus in wild birds have been suggested (See An Early Detection System for Asian H5N1 Highly Pathogenic Avian Influenza in Wild Migratory Birds—U.S. Interagency Strategic Plan). The NPS is implementing investigation of morbidity and mortality events, at minimum. Determination of necessity for implementation of other surveillance strategies may be made on a site-specific basis.

Investigation of Morbidity/Mortality Events

Over 40 species of wild birds have been shown to be susceptible to infection with Asian H5N1 virus. While not all species infected necessarily exhibit disease, the current strain(s) of H5N1 circulating in Asia have been shown to cause morbidity and mortality in a wide variety of these species. The systematic investigation of morbidity and mortality events in wild birds to determine if Asian H5N1 is playing a role in causing illness and death offers the highest and earliest probability of detecting the virus if it is introduced by migratory birds into the United States. State natural resource agencies and Federal refuges and parks, primarily within the DOI's U.S. Fish and Wildlife Service National Wildlife Refuge System and the National Park Service, are the principal authorities in a position to detect and respond to mortality events involving wild birds. Morbidity and mortality events involving wildlife are often detected by, or reported to, these agencies and entities. This strategy capitalizes on an existing morbidity/mortality program being conducted by DOI and its partners.

Surveillance in Live Wild Birds

This strategy incorporates sampling of live-captured, apparently healthy wild birds to detect the presence of Asian H5N1 virus. This effort will select bird species in North America that represent the highest risk of being exposed to, or infected with, Asian H5N1 virus because of their migratory movement patterns, which include birds that migrate directly between Asia and North America, or birds that may be in contact with species from areas in Asia with reported outbreaks. Should Asian H5N1 virus be detected in domestic birds in the U.S., sampling of wild birds in the flyway in the affected area may become a high priority as well. Data collected by organizations currently conducting research and monitoring for avian influenza in Alaska will be incorporated with additional bird captures as necessary to provide a broad species and geographic surveillance effort. This strategy capitalizes on research activities currently being conducted by DOI, USDA and their partners.

Surveillance in Hunter-killed Birds

Check stations for waterfowl hunting are operated by the US Fish and Wildlife Service and state natural resource agencies. Hunter check stations provide an opportunity to collect additional samples to determine the presence of HPAI and other subtypes of avian influenza viruses and supplement data collected during surveillance of live wild birds. As with surveillance of live wild birds, sampling of hunter-killed birds will focus on hunted species that are most likely to be exposed to HPAI in Asia; have relatively direct migratory pathways from those areas to the U.S. via Alaska or directly to the Pacific Coast; mix in Alaska staging

areas with species that could bring the virus from Asia; or should HPAI be detected in domestic birds in the U.S., may mix with wild birds in the flyway of the affected area. Collection of samples from these species will occur at hunter check stations in the lower 48 states during hunting seasons in areas where these birds stage during migration or overwintering.

Sentinel Species

Waterfowl, exhibition gamefowl, and poultry flocks reared on backyard premises have been used as sentinels for active surveillance for avian diseases of interest to the commercial poultry industry and regulatory agencies. Currently in Alaska, the State veterinarian uses targeted surveillance of domestic flocks at concentration points due to remote location of villages and lack of resources; enthusiasts travel to poultry exhibitions with birds from distant locations; and surveillance effectively covers a large geographic area. Enhancement of this approach would be valuable. However, placement of sentinel ducks in strategic locations may also prove useful. Placement of sentinel ducks has been used successfully for surveillance of diseases of importance to the poultry industry, including influenza A. Also, sentinel ducks in wild pelagic bird colonies improved virus detection rates fivefold, suggesting that this approach is advantageous in ecological studies.

Environmental Sampling

Avian influenza viruses are generally released by waterfowl through the intestinal tract and viable virus can be detected in both feces and the water in which the birds swim, defecate and feed. This is the principal means of virus spread to new avian hosts and potentially to poultry, other livestock, and humans. Analysis of both water and fecal material from waterfowl habitat can provide evidence of AI circulating in wild bird populations, the specific AI subtypes, levels of pathogenicity, and possible risks to humans and livestock. Monitoring of water and/or fecal samples gathered from waterfowl habitat is a reasonably cost effective, technologically achievable means to assess risks to humans and poultry.

GLOSSARY

This glossary contains simple explanations of terms, as they can be understood in the context of the Highly Pathogenic Avian Influenza Preparedness and Communication Plan and Response Plan.

APHIS - Animal and Plant Health Inspection Service, part of USDA.

AVIC – Area Veterinarian-in-Charge. The lead veterinarian for USDA APHIS in a particular geographical area; there are 42 areas nationwide.

BRD – Biological Resources Division. A division of the U.S. Geological Survey based in Reston, VA but including the Wildlife Health Center in Madison, WI.

BRMD – Biological Resource Management Division. A division of the National Park Service, part of the Natural Resource Program Center, based in Fort Collins, CO.

Buffer-Surveillance Zone – Area designed by USDA APHIS. The zone immediately surrounding the Infected Zone is the Buffer-Surveillance Zone, which with the Infected Zone comprises the Control Area.

Case mortality rate – number of those infected who will die.

Control Area – Area designated by USDA APHIS that includes the Infected Zone and a Buffer-Surveillance Zone.

Culling – lethal removal of animals to control a disease outbreak.

Disinfectant – A chemical or mechanical means of rendering the virus unviable. For HPAI, bleach and appropriate quaternary ammonia compounds, peroxygens, and phenols used at proper concentrations.

FAO – Food and Agriculture Organization of the United Nations.

HHS – United States Department of Health and Human Services.

HPAI – Asian strain of highly pathogenic avian influenza subtype H5N1

HPAI Coordinator – A person designated in each NPS Unit to evaluate the vulnerability of the unit to HPAI, and to be aware of the NPS Preparedness and Communication Plan and Response Plan for the disease.

HPAI Regional Coordinator – a person appointed by the NPS Regional Director to help ensure that HPAI Preparedness and Communication Plan and Response Plan are coordinated between park units, the NPS Washington Office, and other appropriate agencies.

Incident Management Team (IMT) – The team has authority delegated by the Agency Administrator to take necessary actions to respond to a specific emergency.

Incident – An occurrence or event, either human-caused or natural phenomena that requires action by emergency service personnel to prevent or minimize loss of life or damage to property and/or natural resources. An HPAI outbreak (at least initial outbreaks) that affected NPS units would be handled as an incident.

Incident Action Plan (IAP) – The incident action plan, which is usually prepared at the first meeting, contains general control objectives reflecting the overall incident strategy, and specific action plans for the next operation period (incidents are divided into operational periods). The HPAI Response Plan includes an IAP.

Incident Commander – The individual responsible for all incident operations.

Incident Command System (ICS) – The combination of facilities, equipment, personnel, procedures, and communications operating within a common organizational structure with responsibility for the management of assigned resources to effectively accomplish stated objective pertaining to an incident.

Infected Zone – Area designated by USDA APHIS. In an outbreak, the Infected Zone initially will encompass the perimeter of all presumptive positive and confirmed positive premises and will include as many of the Contact Premises as the situation requires. The boundary of the Infected Zone initially should be established at least 10 km.

Morbidity - Illness apparent by clinical signs of disease

Mortality - Death

Pandemic – worldwide outbreak of disease

Pathogenicity – ability to cause disease. For avian influenza, the reference is for ability to cause disease in poultry.

State Veterinarian – State official that is responsible for livestock disease control to ensure compliance with federal and state laws

Surveillance Zone – Area designated by USDA APHIS. A Surveillance Zone should be established within and along the border of a Free Zone, separating the Free Zone from the Buffer-Surveillance Zone within a Control Area.

T&E Species – Threatened and endangered species as designated by listing under the provisions of the Endangered Species Act.

Unusual mortality event – Identification of sick or dead wildlife that is outside of the limits of that routinely encountered.

USDA – United States Department of Agriculture. APHIS is a part of the Department of Agriculture.

USFWS – United States Fish and Wildlife Service.

WASO – NPS Washington D.C. Support Office

WHO – World Health Organization.

Contributors to Plan

Dr. Margaret Wild, Wildlife Veterinarian, Biological Resource Management Division. Margaret Wild@nps.gov

CAPT. Chuck Higgins, U.S. Public Health Service, Director, NPS Office of Public Health. Charles Higgins@nps.gov.

CAPT. David Bleicher, U.S. Public Health Service, NPS Occupational Health Program. David_P_Bleicher@partner.nps.gov.

Bob Palmer, Acting National Staff Ranger, Washington DC. Bob_Palmer@nps.gov.

Steve Krutz, Human Resource Specialist, Division of Labor and Employee Relations Steve_krutz@nps.gov.

Mark Harvey, Supervisory Park Ranger, Law Enforcement and Emergency Services Mark_harvey@ios.doi.gov

Administrative assistance was provided by Bridget Schuler, Jeremy Markuson, Robin Berg, and Debi Reep. Helpful comments on the draft were provided by numerous NPS parks, regions, and Washington D.C. office staff, and by the USGS National Wildlife Health Center and Parks Canada.