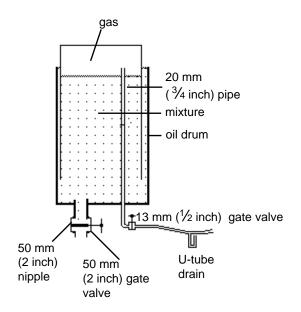


Swine Waste Management for Pacific Islands ADAP 2003-10, June 2003 ISBN 1-931435-37-5

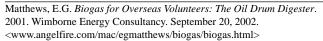
Biogas Digesters

I f you have livestock, you also have a great deal of organic matter being produced. Instead of thinking of livestock manure only as fertilizer, think of it as a means of producing fuel. When bacteria naturally break down livestock manure, biogas is produced. Biogas contains about 60 percent methane, 40 percent carbon dioxide, and small amounts of hydrogen sulfide (a highly toxic gas), water vapor, and other gases. Methane is a flammable gas suitable for cooking, lighting, and fueling some combustion engines.

To produce and collect biogas, an airtight tank ("digester") is used to break down the manure in an enclosed system. Just as the intestines of all



A simple oil drum biogas digester

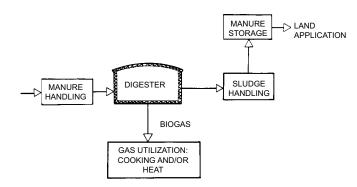


animals naturally house bacteria, a biogas digester can be viewed simply as a suitable growing area for bacteria. Biogas digesters yield three products: biogas, liquid effluent, and a semi-solid sludge. The biogas can be used for productive purposes, such as firing an animal food cooker or heating water. The sludge retains most of the initial phosphorous and potassium. The digester products have a lot less odor than raw manure.

How does it work?

Organic wastes, such as livestock manure, are put into the digester. The manure normally contains the bacteria needed for breaking it down or digestion. The first step is the decomposition of the livestock wastes by breaking the organic material down into molecules such as sugar. The second step is the conversion of decomposed matter into organic acids. Finally, the acids are converted to biogas.

Operation of a biogas digester can be effective with simple daily management. Tanks can be mixed, unmixed, continuously filled or heated in a variety of combinations. All designs incorporate the same basic components: a pre-mixing area or



Components of an on-farm biogas system

The intent of this fact sheet is to provide introductory information on swine waste management methods that have been tested on Pacific island farms. Some may be more applicable than others and may need to be modified to make them more suitable. There may also be other suitable methods not outlined here.

DAP

tank, a digester tank(s), a system for using the biogas, and a system for distributing or spreading the liquids and the sludge (the remaining digested material).

Benefits of a biogas digester

Benefits of treating livestock manure in a biogas digester include:

- Energy is produced that can be used for heating or cooking.
- Nutrients are recycled; the sludge makes an excellent soil conditioner for trees and grass.

Never apply fresh swine wastes to crops, such as leafy vegetables, that are eaten raw.

- Liquids from the digester can be used on crops, although they are low in nutrients.
- Odors are reduced.

Biogas digester considerations

Safety and other issues to be considered when working with a biogas digester include:

- Gas explosions can occur if mixtures are near flames, power tools, or static electricity.
- Hands should be thoroughly washed after working with wastes.
- Asphyxiation (death or unconsciousness by inadequate oxygen, presence of noxious agents, or other obstruction to normal breathing) is possible if biogas accumulates and oxygen is removed.
- Never go into a biogas tank. Methane and carbon dioxide are odorless. Hydrogen sulfide smells like rotten eggs at low levels but is odorless at high levels and highly toxic.
- Biogas cannot be easily compressed and stored, so it is best used every day.

- Depending on the design used and the availability of materials, cost may be high to install a biogas system.
- Experience is required to operate and maintain a digester and biogas system.
- Attempts to use biogas to produce mechanical or electric power generally fail due to high capital and maintenance costs.

For additional resources and publications, refer to ADAP fact sheet 2003-11 on *Additional Information for Swine Waste Management.*

This series of fact sheets was developed by: Halina M. Zaleski* (University of Hawaii-UHM), Manuel Duguies (University of Guam), Engly Ioanis (College of Micronesia-FSM), Gordon Cleveland (formerly with UHM), Daniel Paquin (UHM), Bradley LeaMaster (formerly with UHM), Luisa Castro** (UHM), and James Hollyer (UHM).

* Send correspondence to 1955 East-West Road, Agricultural Science 216, College of Tropical Agriculture and Human Resources, University of Hawaii at Manoa, Honolulu, Hawaii USA 96822.

** Provided content research and technical editing. Thanks to Kristie Tsuda for her work in the assembly and layout of earlier versions of this work and to Dale Evans for editing. Thanks also to Shirley Nakamura and James Lum of Natural Resources Conservation Service-Hawaii for their helpful advice.

Disclaimer: The information contained on this publication is to be used at your own risk. As always, follow your local regulations.

For Further Information:

American Samoa Community College (684) 699-1575 - fax (684) 699-5011 College of Micronesia (691) 320-2728 - fax (691) 320-2726

College of Micronesia (FSM) (691) 320-8181 - fax (691) 320-2972 College of the Marshall Islands (692) 528-5033 - fax (692) 528-4699 Palau Community College (680) 488-2746 - fax (680) 488-3307 Northern Marianas College (670) 234-3690 - fax (670) 234-0054 University of Guam (671) 735-2002 - fax (671) 734-6842 University of Hawaii (808) 956-8140 - fax (808) 956-6967

Funded by the United States Department of Agriculture Cooperative State Research, Education and Extension Service Grant 99-38826-7854 ADAP Home Office - College of Tropical Agriculture and Human Resources 3050 Maile Way, Gilmore Hall 112, University of Hawaii at Manoa Honolulu, HI 96822 USA www.adap.hawaii.edu/adap - adap@hawaii.edu The Pacific Land Grants and the U.S.D.A. are Equal Opportunity/Affirmative Action Institutions.